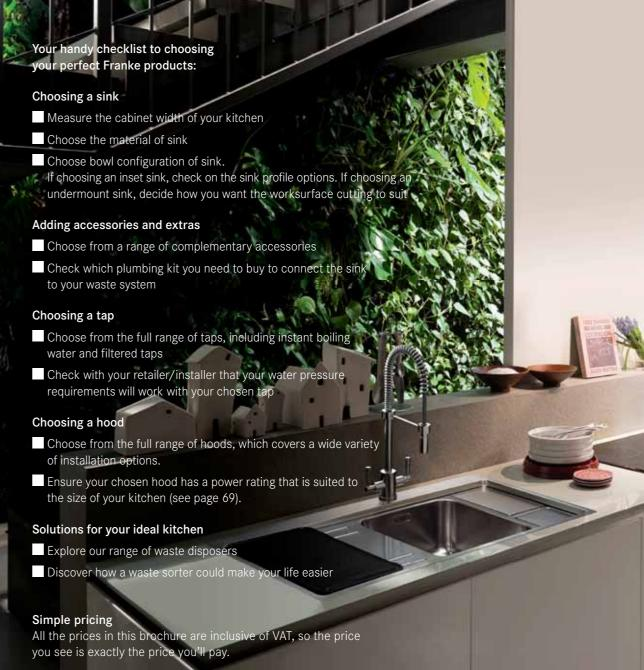


# FRANKE SPECIALIST RANGE

**Incorporating Decorative Hoods** 

# SIMPLE STEPS TO YOUR PERFECT KITCHEN

From ultra-modern to traditional shaker style, we think that completing your perfect kitchen should be as easy as possible, so this brochure is designed to offer you all the information and inspiration you need to make a selection that complements the way you use your kitchen.



# Sinks

need to fit into.

The cabinet width measurement denotes the measurement which the sink bowl(s)

# SINK STYLE OPTIONS

Inset: The frame of an inset sink sits on top of the worksurface. Compatible with any worksurface, including laminate worktops.

**Undermount:** An undermount sink is installed underneath the worktop, only compatible with solid surface worktops such as granite or solid wood.



Belfast: Belfast sinks are installed either 'dropped-on' to a purpose built cabinet or by using installation brackets.

Standard: Edge is rolled over to meet the worktop.



# Slim-Top: Edge sits flat on the surface of the worktop.

LHD or RHD: This indicates whether the drainer on the sink is found to the left or to the right of the main bowl.

REV: These reversible designs have a tap hole at the front and back, giving you the freedom to position the sink to provide either a left or right handed drainer.



Waste Disposal Unit Compatibility: Choice of four units. See page 12 for more details.

Patented Hygienic Overflow:
Indicates the sink features a Hygienic Overflow which offers versatility for cleaning.

Plumbing Set Connector included: Some Fragranite 1½ bowl sinks contain a plumbing set connector linking the 2 bowls.

Siphon 1: Compatible with a single bowl sink.

Siphon 2: Compatible with 1½ bowl and 2 bowl sinks.

Siphon 3: Compatible with 3 bowl sinks.

50 Years: Every Franke sink is backed by a 50-year guarantee for your peace

# Taps

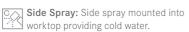
# WATER PRESSURE

Suitable for Low Pressure Systems: Indicates this tap will work with a low pressure system, delivering at least 4 litres per minute of hot water at 0.3 bar pressure.

LED Lighting: Spout houses LED lights to provide ambient lighting.

Pull-Out Spray: Features a pull-out spray, useful for directional rinsing.

Hand Spray: Hand spray mounted into the worktop providing mixed water.





**Directional Nozzle:** The end of the tap can be manipulated in any direction.







5/5 Years: 5 Years moving parts and 5 years coatings and 1/2 years coatings and finishes.

5/1 Years: 5 years moving parts and 1 year coatings and finishes.

# Hoods







Charcoal Filters: Choose the correct filter for your hood, if it is to be used in recirculatory mode





Types of the motor: Denotes the motor type within the hood.



Filter Saturation Indicator:
Indicator light shows when the filter requires maintenance.





produced by the hood, see page 70 for a full explanation.

**8** Extraction Speed Settings: Motor speed settings. Some models also have an intensive setting for short bursts of extraction when required.

Perimetric Extraction: Offers superior efficiency where air flows around the perimeter of the hood panels.

24 Continuous 24 Hour ventilation:
Provides a constant flow of clean air through the kitchen.

Easy-Fit System: Installation is simple Easy-Fit System. Instance... with this innovative mounting system.

Digital Display: Illuminated digital display featured on some electronic **Sound Insulation:** Indicates the noise level and touch control models.

> Comfort Light: Provides subtle ambient light in the kitchen.

Remote Control: Denotes a model where a remote control operating unit

Automatic Cut Off Timer: A useful feature is you want to leave the hood running a short while after leaving the

24 Months: A 24 month guarantee covering parts and labour on all Franke hoods offers complete peace of mind.

# **Waste Disposal Unit Guarantees**



Waste Disposal Unit 8 Years Was



Waste Disposal Unit



Waste Disposal Unit



# **CONTENTS**

Guide to your Franke brochure	4-15
Specialist Range sinks	16-49
Specialist Range taps	50-64
Kitchen Solutions	65-67
Specialist Range hoods	68-81
Specifications	82-97



# Welcome to the 2014 Specialist Range of sinks, taps and decorative hoods

These days the kitchen is the very heart of the home, a place to express yourself, not only in what you create in the kitchen, but in how you create the kitchen itself. It's a hub, where friends and loved ones gather and it should reflect a personal style. In turn, your kitchen should inspire you.

You will also find a comprehensive range of decorative hoods to complete your kitchen design. Featuring wall mounted, ceiling mounted, island configurations and downdraft options, you can enjoy design freedom, along with the peace of mind that comes with a 24-month guarantee.

# Be inspired

Our range is constantly evolving and this brochure simply represents a point in time, offering a snapshot of our offering. Our website, Facebook, Twitter and Pinterest pages are regularly updated with ideas, inspiration and innovations to bring kitchen dreams to life.



www.franke.co.uk



facebook.com/FrankeUK




twitter.com/FrankeUK



Pinterest.com/FrankeUK



Founded in 1911, Franke was built on a foundation of precision engineering, combined with traditional craftsmanship. Over 100 years later, those principles endure, while a focus on the changing needs and lifestyles of our customers has helped us become the world's largest manufacturer of kitchen sinks.









# SWISS PRECISION ENGINEERING

Many things have changed in the past century, but what is always the same is a set of values, characterised by respect, trust and openness. The values of innovation, entrepreneurship, quality and stylish design were in the heart of Hermann Franke and continue to be at the heart of the business, as we enter a second century of smart design and stunning beauty.



# A century without compromise

The Franke story began as a small sheet-metal business in Rorschach, Switzerland, established by Hermann Franke in 1911. Since then, we've established efficient and economic manufacturing facilities all around the world.





# Innovation is in our DNA

We continue to be passionate innovators and our aim is to constantly improve the look and usability of our designs. Staying at the forefront of the industry is vitally important to us, so we have continually enhanced manufacturing techniques and made pioneering use of new materials to ensure that exciting new design possibilities continue to open up. This means our range is always evolving to include the very highest levels of form and function.

Many of our products have received awards for innovation and design such as the IF and Red Dot awards



# Peace of mind with Franke quality

Franke products are built to last. From our commitment to using only the finest quality materials, to the state-of-the-art manufacturing techniques, we have absolute confidence in every product in our range. That's why we're proud to offer a 50-year guarantee against manufacturing defects on our sinks and varying levels of guarantee for other products. Full details can be found on the pull-out flap on the inside cover of this brochure.



# Franke More in Store

We believe that the best place to buy our products is in store. That's because you get a friendly face to listen to and offer expert advice. You also get an unrivalled opportunity to see and feel the quality of Franke for yourself.

That's why we created More in Store, an initiative to support our retailers in giving you great service and the best possible buying experience. What it means for you is more choice, better quality, more knowledge and unbeatable after sales support.

Look out for stores displaying this logo and you will be assured of genuine, quality products and the high level of service you would expect.





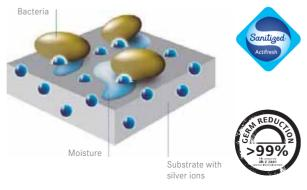


# MATERIAL AND FINISH OPTIONS

Different kitchens place different demands on your sink, so our precision-engineered materials each have individual character and unique benefits. They cover everything from the latest trends to traditional favourites, so all you have to do is pick the one that best fits your lifestyle and your personal choice.







Active biocidal substance: silver ions.
The silver ion locates the bacteria via the moisture and deactivates it.

# Fragranite treated with Sanitized®

Fragranite is an exceptionally tough material which is highly resistant to burns, dents chips and stains. It was pioneered by Franke and contains 80% granite to form a unique material with a subtle sheen that is warm to the touch.

Kitchens can be a critical location for spreading bacteria and demand special attention to hygiene. On unprotected material, bacteria can multiply every 20 minutes making surfaces unhygienic. The integrated Sanitized® hygiene function in Fragranite sinks helps to keep this area clean and provides the sink with lasting protection. It does not replace normal cleaning but helps to keep surfaces free from bacteria. Tests have proven that Fragranite treated with Sanitized® reduces bacteria and microbe growth by 99%.





Coffee



Graphite





Oyster



# Stainless Steel

Franke stainless steel sinks are made from premium quality chrome nickel steel, which looks stunningly beautiful, is highly resistant to staining, rust and corrosion - plus it won't chip, craze, flake or break. It's the most popular material - and for good reason: Stainless steel has a timeless quality that sits beautifully in a traditional or contemporary style kitchen, offering stunning good looks and a durability that helps keep it looking at its best for years.

Franke offer sinks in a selection of stainless steel finishes, so whether you prefer the more reflective qualities of the polished finish or the more subtle look of the silk or brushed finishes, which give a more matt sheen, there is a stainless steel solution for you.







Silk

Brushed

Polished



# Ceramic

Ceramic sinks have been a popular choice for years and combine well with a variety of work surfaces such as wood, glass and granite. Ceramic sinks have a smooth, impervious surface, which is resistant to all standard household chemicals. It's a very hardwearing choice that stands up to heat, staining and impacts with ease.





White





# Glass

Franke uses a combination of toughened safety glass and stainless steel bowls to cope with even the most demanding hard wearing environment. Perfect for that modern, aesthetic statement in the kitchen.



Black

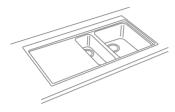
# **CHOOSING YOUR SINK**

There are a number of considerations to take into account when choosing a sink. Not only should it accentuate the overall look and feel of your kitchen, but also there are installation and functionality options to take into account. Another vital element to consider is the way your sink physically fits into the heart of your kitchen.



Inset

This classic method of installation involves your sink being installed from above into a pre-prepared hole in your worktop. It gives you the widest range of sink shapes, sizes and styles to choose from, so you can be sure that there is an inset sink to suit your kitchen.




Standard rolled Profile



Swiss-edge Profile



Slim-Top Profile



Undermount

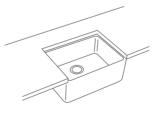
Particularly pleasing when combined with granite, wood or solid surface worktops, undermount sinks allow for smooth, uninterrupted surfaces. Fitted underneath the work surface, it gives an edgeless finish that is easy to clean and is perfectly integrated into the kitchen environment.





Belfast

The quintessential choice for a stylish, hardworking kitchen, it's no wonder that the Belfast sink is enjoying a renaissance. They are easy to clean, resistant to stains, provide a large washing bowl area and are an ecologically friendly choice. Used either as a freestanding feature with brackets or set on top of base units, the Belfast is as charming and practical today as it's always been.



# **BOWL AND DRAINER CONFIGURATION**

After deciding on the style and material of your preferred sink, you should also take into consideration the cabinet width, along with your preferred bowl and drainer configuration.

# **Bowl Configuration**

One core consideration is the format of the bowls. Whether you prefer the larger area of the single bowl or the versatility offered by the 1½ bowl format, there are options to suit. See diagrams for more detailed information.

## Cabinet size

Whatever the configuration, it is essential to check the cabinet size of your kitchen to ensure the sink will fit. Your sink bowl(s) is required to fit inside a single cabinet, so the cabinet size of each sink is indicated via a symbol, corresponding to the key found on the inside flap of this brochure.

# **Drainer Configuration**

Once you have settled on a location for your sink, you can select from a number of drainer options for many styles. They include:

**LHD or RHD** – This describes whether the drainer on the sink is found to the left or to the right of the main bowl.

**REV** – These reversible designs have a tap hole at the front and back, giving you the freedom to position the sink to provide either a left or right handed drainer.

**LHSB or RHSB** – For sinks without a drainer but with more than one bowl, this indicates which side the small bowl is positioned.

# Exploring the full range



This brochure demonstrates the huge breadth of styles available in the Franke sink range, but in some ranges, there are several configurations to choose from in the same style. When this applies, you will find this symbol, which indicates the number of extra

configurations available and will direct you to the sink specification section. This section provides comprehensive and detailed information on all sinks in the entire range, including all the different configurations for each particular style.

# Plumbing kits

Franke Plumbing kits are designed to assist in optimising the underside of the cabinet space and in many cases provide for better utilisation of under-sink storage. Franke Siphon plumbing kits are made of rigid grey polypropylene and are the hygienic solution to a Franke sink waste system. Siphon plumbing kits have a manifold with an incline and an air vent for faster water disposal. The relevant plumbing kit is shown with each sink throughout the brochure.



**Siphon 1 Plumbing Kit**For single bowl sinks
FUN Number: 112.0059.946




Siphon 2 Plumbing Kit For 2 bowl sinks FUN Number: 112.0052.536



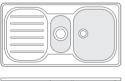
Siphon 3 Plumbing Kit For 3 bowl sinks FUN Number: 112.0083.810

## Single Bowl






### 11/2 Bowl



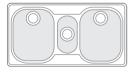


## Double Bowl





# Triple Bowl







# TAPS WORTH TALKING ABOUT

The ever-evolving Franke tap range provides you with endless shape, line and contour possibilities and provides your kitchen with a focal point – and in some cases, a talking point.

# **Boiling water taps**

The Minerva range provides instant boiling water at the touch of a button, turning the humble kitchen tap into the ultimate timesaving, space-saving device.

# Filtered water taps

Our FilterFlow taps deliver hot, cold and filtered water in high style. There's no need to buy bottled water, and you can even do your bit for the environment.

# Mixer taps

Our range spans the entire spectrum of design, from traditional bridge taps to the chic practicality of a chef's style tap. Many have features to simplify meal preparation and kitchen tasks, while taps with special features can really set your kitchen apart from the rest and completely revolutionise the way you use your kitchen.

# Tap considerations

With a variety of style, size and finish options to choose from, you'll be spoilt for choice, though don't forget that the water pressure in your home will affect your decision. A plumber or retailer should be able to help you discover which pressure system you have so you can find the right tap for your needs.







# INTRODUCING THE FRANKE SPECIALIST RANGE OF HOODS

The Franke range of hoods sets a new benchmark in state-of-the-art design and manufacture – building on a level of craftsmanship that has been gained through over a century of Franke experience in manufacturing kitchen products. Franke has dedicated years of research and development into producing the most advanced extraction hoods available today. The clean, contemporary styling conceals highly efficient extraction technology – powerful enough to keep the kitchen clear of steam, smoke and odours. The robust build quality and innovative features are there for all to appreciate. Every effort has been made to make this range of hoods the last word in both aesthetics and performance.

# WHY EVERY KITCHEN NEEDS A FRANKE DECORATIVE HOOD

Apart from offering a design statement in the kitchen, a Franke extraction hood simply makes the kitchen a much more pleasant place.

Cooking leads to a build-up of steam and vapour within the room. This can cause wet walls and furniture and leads to all sorts of problems – from peeling wallpaper to mould spots. Kitchen units and doors can also be affected as they absorb water and begin to stick. Even cooking oils can be vapourised and leave an unsightly oily film around the cooker and units. There is also the problem with cooking smells that can spread through the house and linger. With combined kitchen and dining rooms becoming increasingly popular, the need to keep the air clear and clean becomes evident.

The powerful extraction capabilities of Franke hoods will remove virtually all steam and strong cooking odours from the kitchen. All airborne grease will also collect on the washable grease filters. Yet despite being such an efficient extractor, Franke hoods are remarkably quiet when in operation.

# Park State





Turbo Plus TP-75



Turbo Plus TP-125



Turbo Plus TP-125B

# WASTE DISPOSAL UNITS

A choice of four units designed to free the kitchen of unsightly and unhygienic organic household waste. Each unit is the essential add-on for ensuring that all Franke appliances and work surfaces remain looking immaculate.

Thanks to a unique, permanent magnet motor, Franke Turbo Plus Waste Disposal Units reach high speed in a split second, producing more torque per kilo than any other of its type. Whilst running water through the unit, food waste is instantly liquefied into fine particles that are easily flushed through the pipework system. For prices and full specifications see page 67.





# KITCHEN SOLUTIONS

Everything in the kitchen should flow smoothly, not just the tap. That's why we created products to make your life easier in the kitchen and that help to maintain a tidy working environment. The inset waste bin sits neatly in the countertop so food waste can be quickly and hygienically disposed of, while maintaining a minimalist look, and the Franke waste sorter range has multiple solutions to aid in the environmentally friendly disposal of waste.





# **ACCESSORIES AND EXTRAS**

Franke accessories are specially designed to help you get the most out of your sink. We realise that many people use their sink in different ways, so these products correspond to common kitchen activities and turn your Franke sink into the ultimate multi-purpose workstation. The handy Rollamat is ideal as a drainer or for safely placing hot pans on any surface. Our Mobile Drainer provides both a cover and a drainer for your sink.

Other items aid in food preparation and dish washing and all accessories have been created to complement the outstanding beauty of your Franke sink.



# Franke Rollamat

The patented Franke Rollamat is a handy accessory which can be used to drain glasses or crockery, but also doubles as a trivet to protect the work surface from hot cookware straight from the oven, hob or grill. When not in use, this innovative accessory can be rolled up and conveniently stored away.

The Rollamat can be used on any work surface and therefore with any undermount sink, but will specifically fit the drainer on certain inset sink models. Below is a guide and measurements for each Rollamat model; please check specifications before purchase.

ROLLAMAT	COMPATIBLE SINKS	SIZE*	FUN No.	PRICE
Rollamat 30	SNX	298x410mm	112.0256.867	£64.00
Rollamat 38	MTK	383x344mm	112.0050.989	£64.00
Rollamat 40	KBV, MTG, MMX, PPX	400x400mm	112.0050.988	£64.00
Rollamat 42		468x420mm	112.0030.882	£64.00
Rollamat 44	PKX Undermount	468x440mm	112.0080.355	£64.00
Centinox	CEX (Square rods)	315x426mm	112.0173.411	£72.50

<sup>\*</sup>Rod length is the second measurement.

# Waste and Overflow Solutions

All Franke Basket Strainer Wastes are manufactured from stainless steel. A stainless steel bearing is located on the stem which is designed to stop the water flow, and when left in position without sealing will act as a sieve for foodstuffs.

Some Franke sinks come with a Hygienic Overflow, which offers versatility for cleaning. Simple removal of the logo plate reveals the overflow aperture for easy, hygienic cleaning.

This year we are introducing the innovative push-button pop-up waste to the Largo workcentre and Hydros inset sinks. This feature allows you to empty the bowl without putting your hands in the sink.





# COMPLETE YOUR KITCHEN DREAM WITH EASE

# A sink to suit your style

To help you navigate the wide range of aesthetic, installation and functionality considerations surrounding your choice of sink, you'll have detailed information at your fingertips. Each option is explained fully over the following pages, but the handy pull-out flap gives you an at-a-glance reference guide to all the information.



# Adding your perfect tap

Franke taps combine outstanding performance and stunning design to suit your taste – whatever it may be. You'll be able to quickly discover the innovative features that each tap possesses; features that are sure to get your kitchen noticed.

Our taps are designed to fit a standard 35mm tap hole (except where indicated), giving you the freedom of the entire range to find your sink's ideal partner. It is important to identify whether your home has a high or low water pressure system, as it will affect your choice of tap – your installer or kitchen retailer should be able to help.



# Accessories & extras

We also have a number of stylish and innovative products that are specifically designed to enhance the aesthetic and functionality of your sink, streamlining kitchen tasks to preserve its look and longevity.



# **Coordinated Designer Packs**

Our comprehensive range puts countless design combinations at your fingertips, so to help make your decisions easier and to make Franke quality even more accessible, we have devised Designer Packs that coordinate essential items into one stylish package. Each pack comprises a sink, a complementary tap and in some cases, matching accessories to complete the look.

If the selections in the pack are not to your taste, don't forget you have the entire range of taps and a number of clever accessories to choose from for each sink.




# Full kitchen solutions

A working kitchen doesn't have to be a cluttered kitchen. Our range of clever storage and waste products help to maintain a clean and clear space for those with even the busiest lifestyles.



# Hoods

With the functionality to efficiently extract cooking odours and vapours from the kitchen and the elegant style to make a design statement, browse through the full range of Franke hoods to find your perfect kitchen companion.




# STAINLESS STEEL INSET SINKS

Whether you require a state of the art workcentre, a cutting edge design or a more traditional classic there is a Franke sink to suit.

All of our steel sinks are made from the finest quality chrome nickel stainless steel which is the perfect material for cleanliness and hygiene. These sinks not only

look beautiful, but are resistant to staining, chipping, rust and corrosion. With a long history as the world's premium brand in kitchen sinks, you can be confident that you are buying a quality product with premium features. In fact, we are so confident about the quality of manufacture that we offer a 50 year guarantee on all Franke sinks.



# THE LARGO WORKCENTRE

The innovative Largo Workcentre sink is the most complete kitchen solution Franke have ever created. Featuring all the style and functionality of a conventional sink, but with the added convenience of two pushactivated, soft-touch compartments. These can be used for storing washing-up items out of site and as an area for disposing of food waste, and are plumbed so that any excess water drains away to keep the area clean and tidy. The rear compartment is removable allowing easy movement of collected food waste.

Other features include a pop-up waste that is operated via a push-button, so that you can empty the bowl without putting your hands in the sink. Add to this accompanying accessories as standard, such as a chopping board and strainer bowl, and you'll see that the Largo is the ultimate kitchen work station.

# LARGO WORKCENTRE

Largo Workcentre LAX 211-W-36 Stainless Steel sink & Olympus Spring Chrome tap.





















Upgrade to your ideal tap, full range from page 50

DESIGNER PACK	
Sink: LAX 211-W-36	
Tap: Olympus Spring Chrome	
Accessories: Shown left	
Designer Pack Price:	£1056.50
SINK ONLY	
Sink: LAX 211-W-36	
Accessories: Shown left	
Sink Only Price:	£749.00
•••••	

SUGGESTED UPGRADES	ADD
WDU: Turbo Plus TP-75	£296.00
Plumbing Kit: Siphon 3	£29.00

# **LARGO**

LARGO Butler Bin & Box

The separate Largo Butler Bin & Box can be installed as a useful accompaniment to any sink, providing a discrete area to store utensils and to dispose of food waste.



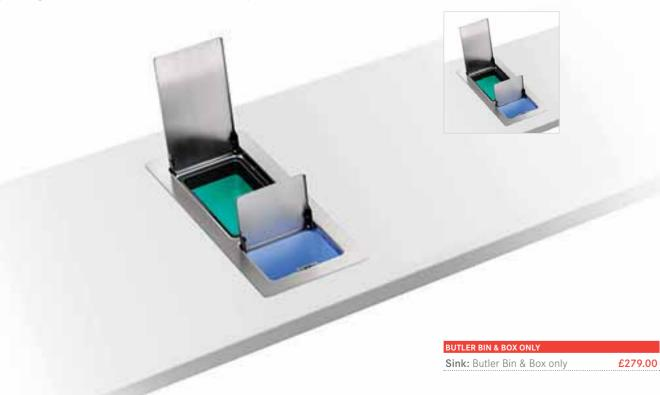












# **Planar Slim-Top**

Planar Slim-Top PPX 211 Stainless Steel sink & Planar Chrome tap Includes pop-up waste.



Extra cost £68.00

Chopping Board 112.0016.488 Extra cost £64.00

Rollamat 40 112.0050.988





Upgrade to your ideal tap, full range from page 50

DESIGNER PACK	
Sink: Planar Slim-Top PPX 211	
Tap: Planar Chrome tap	
Designer Pack Price:	£977.50
SINK ONLY	
Sink: Planar Slim-Top PPX 211	
Sink Only Price:	£654.00

SUGGESTED UPGRADES	ADD
WDU: Turbo Plus TP-75	£296.00
Plumbing Kit: Siphon 1	£18.50

# **Planar Slim-Top**

Planar Slim-Top PPX 251 Stainless Steel sink & Planar Chrome tap Includes pop-up waste.







SUGGESTED UPGRADES	ADD
WDU: Turbo Plus TP-75	£296.00
Plumbing Kit: Siphon 2	£26.00

# **Centinox**





STAINLESS STEEL Silk





Upgrade to your ideal tap, full range fr	om page 50
DESIGNER PACK	
Sink: Centinox CEX 210	
Tap: Olympus Spring Chrome	
Accessories: Shown left	
Designer Pack Price:	£920.50
SINK ONLY	
Sink: Centinox CEX 210	
Accessories: Shown left	
Sink Only Price:	£613.00
SUGGESTED UPGRADES	ADD
Plumbing Kit: Siphon 1	£18.50



# **Kubus**

Kubus KBV 611 Glass sink & Mythos MTX Chrome tap







Black













Upgrade to your ideal tap, full range from page 50

opgrade to your ideal tap, full range from	page oo
DESIGNER PACK	
Sink: Kubus KBV 611 Tap: Mythos MTX Chrome	
Designer Pack Price:	£949.50
SINK ONLY	
Sink: Kubus KBV 611	
Sink Only Price:	£627.50
SUGGESTED UPGRADES	ADD
WDU: Turbo Plus TP-75	£296.00
Plumbing Kit: Siphon 1	£18.50

# **Kubus**

Kubus KBV 651 Glass sink & Mythos MTX Chrome tap Includes pop-up waste.







Upgrade to your ideal tap, full range from page 50

, ,		Ü	. 0	
DESIGNER PACK				
Sink: Kubus K	BV 651			
Tap: Mythos N	1TX Chrom	ie		
Designer Pac	k Price:		£1112.5	0
SINK ONLY				
Sink: Kubus K	BV 651			
Sink Only Pric	ce:		£790.5	0
SUGGESTED UPG	RADES		AD	D

SUGGESTED UPGRADES	ADD
WDU: Turbo Plus TP-75	£296.00
Plumbing Kit: Siphon 2	£26.00

# **Mythos Slim-Top**

Mythos Slim-Top MMX 211 Stainless Steel sink & Mythos MTX Chrome tap Includes pop-up waste.







Upgrade to your ideal tap, full range from page 50

DESIGNER PACK	
Sink: Mythos Slim-Top MMX 211	
Tap: Mythos MTX Chrome	
Accessories: Shown left	
Designer Pack Price:	£899.50
SINK ONLY	
Sink: Mythos Slim-Top MMX 211	
Accessories: Shown left	
Sink Only Price:	£577.50

SUGGESTED UPGRADES	ADD
WDU: Turbo Plus TP-75	£296.00
Plumbing Kit: Siphon 1	£18.50

# **Mythos Slim-Top**

Mythos Slim-Top MMX 251 Stainless Steel sink & Mythos MTX Chrome tap Includes pop-up waste.



STAINLESS STEEL Silk





Upgrade to your ideal tap, full range from page 50

Sink: Mythos Slim-Top MMX 251	
Tap: Mythos MTX Chrome	
Accessories: Shown left	
Designer Pack Price:	£996.00
SINK ONLY	
Sink: Mythos Slim-Top MMX 251	
Accessories: Shown left	
	£674.00

SUGGESTED UPGRADES	ADD
WDU: Turbo Plus TP-75	£296.00
Plumbing Kit: Siphon 2	£26.00

# **Mythos Slim-Top**

Mythos Slim-Top MMX 261 Stainless Steel sink & Mythos MTX Chrome tap







Upgrade to your ideal tap, full range from page 50

Sink: Mythos Slim-Top MMX 261	
Tap: Mythos MTX Chrome	
Accessories: Shown left	
Designer Pack Price:	£996.00
SINK ONLY	
Sink: Mythos Slim-Top MMX 261	
Accessories: Shown left	
Sink Only Price:	£674.00

SUGGESTED UPGRADES	ADD
WDU: Turbo Plus TP-75	£296.00
Plumbing Kit: Siphon 2	£26.00

# **Sinos**

Sinos SNX 211 Stainless Steel sink & Sinos Chrome tap Includes pop-up waste control and accessories.







# **Sinos**

Sinos SNX 251 Stainless Steel sink & Sinos Chrome tap Includes pop-up waste control and accessories.





Plumbing Kit: Siphon 2

£825.00

£550.00

£296.00

£26.00

STAINLESS STEEL Silk

# **Sinos**

Sinos SNX 261 Stainless Steel sink & Sinos Chrome tap Includes pop-up waste control and accessories.







£26.00

# **Hydros**

Hydros HDX 614 Stainless Steel sink & Bern Chrome tap
Brand new design for 2014, the Hydros sink includes push-knob waste control.



Plumbing Kit: Siphon 2





# **Hydros**

Hydros HDX 654 Stainless Steel sink & Bern Chrome tap Brand new design for 2014, the Hydros sink includes push-knob waste control.







# Laser

Laser LSX 611 Stainless Steel sink & Eiger Chrome tap



Slimfix clip® system.



STAINLESS STEEL Silk



Upgrade to your ideal tap, full rang	e from page 50
DESIGNER PACK	
Sink: Laser LSX 611	
Tap: Eiger Chrome	
Designer Pack Price:	£501.50
SINK ONLY	
Sink: Laser LSX 611	
Sink Only Price:	£310.00
SUGGESTED UPGRADES	ADI
WDU: Turbo Plus TP-75	£296.00
Plumbing Kit: Siphon 1	£18.50

# Laser

Laser LSX 651 Stainless Steel sink & Eiger Chrome tap



STAINLESS STEEL Silk





Upgrade to your ideal tap, full range from page 50

DESIGNER PACK	
Sink: Laser LSX 651	
Tap: Eiger Chrome	
Designer Pack Price:	£592.50
SINK ONLY	
Sink: Laser LSX 651	
Sink Only Price:	£401.00

SUGGESTED UPGRADES	ADD
WDU: Turbo Plus TP-75	£296.00
Plumbing Kit: Siphon 2	£26.00

# **Compact Plus**

Compact Plus CPX P 611 780 Stainless Steel sink & Davos 'J' Chrome tap Model will not accommodate taps with a base diameter over 55mm.





112.0038.356

112.0280.673







Upgrade to your ideal tap, full range from page 50

Sink: Compact Plus CPX P 611 780	
Tap: Davos 'J' Chrome	
Designer Pack Price:	£454.50
SINK ONLY	
Sink: Compact Plus CPX P 611 780	
Sink Only Price:	£309.00

SUGGESTED UPGRADES	ADD
WDU: Turbo Plus TP-75	£296.00
Plumbing Kit: Siphon 1	£18.50

# **Compact Plus**

Compact Plus CRX P 651 Stainless Steel sink & Davos 'J' Chrome tap Model will not accommodate taps with a base diameter over 55mm.







£296.00

£639.50

£494.00

SUGGESTED UPGRADES WDU: Turbo Plus TP-75

STAINLESS STEEL Silk

SINK ONLY Sink: UK UKX 612

Sink Only Price:


# UK

UK UKX 612 Stainless Steel sink & Davos 'J' Chrome tap



# **Studio**

Studio STX 621-E Stainless Steel sink & Davos 'J' Chrome tap Requires 900 x 900mm corner cabinet.







Upgrade to your ideal tap, full range from page 50

0 00.0	iao to your raour tap, rai.	. a 60 o pa60 . o o
DESIG	NER PACK	
Sink	: Studio STX 621-E	
Tap:	Davos 'J' Chrome	
Desi	gner Pack Price:	£525.50
SINK	ONLY	
Sink	: Studio STX 621-E	
Sink	Only Price:	£380.00

SUGGESTED UPGRADES	ADD
WDU: Turbo Plus TP-75	£296.00
Plumbing Kit: Siphon 2	£26.00

# **Utility 50**

Utility UTX 610 Stainless Steel sink & Davos 'J' Chrome tap Features angled front rubbing board.













Upgrade to your ideal tap, full range from page 50

DESIGNER PACK	
Sink: Utility UTX 610	
Tap: Davos 'J' Chrome	
Designer Pack Price:	£388.50
SINK ONLY	
Sink: Utility UTX 610	
	£243.00

SUGGESTED UPGRADES	ADD
WDU: Turbo Plus TP-75	£296.00
Plumbing Kit: Siphon 1	£18.50

# **Rotondo**

Rotondo RBX 610 Stainless Steel sink & Davos 'J' SilkSteel tap



STAINLESS STEEL





Drainer Basket Stainless Steel 112.0050.639



Extra cost £158.50 Rotondo RBX 604 Drainer



101.0050.182





Upgrade to your ideal tap, full range from page 50

	1 0
DESIGNER PACK	
Sink: Rotondo RBX 610	
Tap: Davos 'J' SilkSteel	
Plumbing Kit: Siphon 1	
Accessories: Shown left	
Designer Pack Price:	£534.50
SINK ONLY	
Sink: Rotondo RBX 610	
Sink Only Price:	£234.00
SUGGESTED UPGRADES	ADD
WDU: Turbo Plus TP-75	£296.00

# Galassia

Galassia GAX 611 Stainless Steel sink & Davos 'J' Chrome tap Model will not accommodate taps with a base diameter over 55mm.







WDU: Turbo Plus TP-75

Plumbing Kit: Siphon 1



Sink: Galassia GAX 611	
Tap: Davos 'J' Chrome	
Designer Pack Price:	£341.00
SINK ONLY	
Sink: Galassia GAX 611	

£296.00

£18.50

# Galassia

Galassia GAX 621 Stainless Steel sink & Davos 'J' Chrome tap Model will not accommodate taps with a base diameter over 55mm.









DESIGNER PACK	
Sink: Galassia GAX 621	
Tap: Davos 'J' Chrome	
Designer Pack Price:	£424.00
SINK ONLY	
Sink: Galassia GAX 621	
Sink Only Price:	£278.50
Offic Offig 1 1100.	L270.50

SUGGESTED UPGRADES	ADD
WDU: Turbo Plus TP-75	£296.00
Plumbing Kit: Siphon 2	£26.00

# Rondo

Rondo RNX 610 Stainless Steel sink & Davos 'J' Chrome tap















Upgrade to your ideal tap, full range from page 50

DESIGNER PACK	
Sink: Rondo RNX 610	
Tap: Davos 'J' Chrome	
Designer Pack Price:	£316.00
SINK ONLY	
Sink: Rondo RNX 610	
Sink Only Price:	£170.50

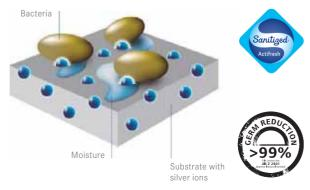
SUGGESTED UPGRADES	ADD
Plumbing Kit: Siphon	1 £18.50



# FRAGRANITE TREATED WITH SANITIZED®

Fragranite is a durable and versatile material, which offers a whole host of aesthetic and practical benefits. The rich colour of the surface will not fade over time and won't stain or mark. As it's also heat, impact and scratch proof, it's the perfect for the busiest family homes.

What really sets Fragranite apart is its Sanitized® treatment, which reduces bacteria and microbe growth by 99%, helping to keep the whole area clean and provides long-lasting protection.



Active biocidal substance: silver ions. The silver ion locates the bacteria via the moisture and deactivates it.

# **Mythos Fusion**

Mythos Fusion MTF 611 Fragranite sink & Mythos MTG Onyx Chrome tap Featuring Stainless Steel ribs fused into the drainer.







Upgrade to your ideal tap, full range from page 50

Sink: Mythos Fusion MTF 611	
Tap: Mythos MTG Onyx Chrome	
Accessories: Shown left	
Designer Pack Price:	£786.50
SINK ONLY	
Sink: Mythos Fusion MTF 611	
Accessories: Shown left	
Sink Only Price:	£458.00
••••••	

SUGGESTED UPGRADES	ADD
WDU: Turbo Plus TP-75	£296.00
Plumbing Kit: Siphon 1	£18.50

# **Mythos Fusion**

Mythos Fusion MTF 651-100 Fragranite sink & Mythos MTG Onyx Chrome tap Featuring Stainless Steel ribs fused into the drainer.





DESIGNER PACK

















Plumbing Kit: Siphon 2

Upgrade to your ideal tap, full range fro	om page 50
DESIGNER PACK	
Sink: Mythos Fusion MTF 651-100 Tap: Mythos MTG Onyx Chrome Accessories: Shown left	
Designer Pack Price:	£803.50
SINK ONLY	
Sink: Mythos Fusion MTF 651-100 Accessories: Shown left	
Sink Only Price:	£475.00
SUGGESTED UPGRADES	ADD
WDU: Turbo Plus TP-75	£296.00

£26.00

# **Mythos**

Mythos MTG 611 Fragranite sink & Mythos MTX Chrome tap







Upgrade to your ideal tap, full range from page 50

DESIGNER PACK	
Sink: Mythos MTG 611	
Tap: Mythos MTX Chrome	
Accessories: Shown left	
Designer Pack Price:	£748.00
SINK ONLY	
Sink: Mythos MTG 611	
Accessories: Shown left	
Sink Only Price:	£426.00
SUGGESTED UPGRADES	ADD

## WDU: Turbo Plus TP-75 £296.00 Plumbing Kit: Siphon 1 £18.50

# **Mythos**

Mythos MTG 651-100 Fragranite sink & Mythos MTG Onyx Chrome tap

















FRAGRANIT	E SILKSHEEN
	Polar White
	Coffee
	Onyx
	Oyster <b>NEW</b>





Upgrade to your ideal tap, full range fro	om page 50
DESIGNER PACK	
Sink: Mythos MTG 651-100	
Tap: Mythos MTG Onyx Chrome	
Extras: Plumbing set connector	
Accessories: Shown left	
Designer Pack Price:	£770.50
SINK ONLY	
Sink: Mythos MTG 651-100	
Accessories: Shown left	
	£442.00
Sink Only Price:	£442.00

# **Pebel**

Pebel PBG 611-970 Fragranite sink & Olympus Chrome tap







Upgrade to your ideal tap, full range from page 50

DESIGNER PACK	
Sink: Pebel PBG 611-970	
Tap: Olympus Chrome	
Designer Pack Price:	£611.00
SINK ONLY	
Sink: Pebel PBG 611-970	
Sink Only Price:	£387.50

SUGGESTED UPGRADES	ADD
WDU: Turbo Plus TP-75	£296.00
Plumbing Kit: Siphon 1	£18.50

# **Pebel**

Pebel PBG 651 Fragranite sink & Olympus Chrome tap








Upgrade to your ideal tap, full range from page 50

Sink: Pebel PBG 651	
Tap: Olympus Chrome	
Extras: Plumbing set connector	
Designer Pack Price:	£625.00
SINK ONLY	
Sink: Pebel PBG 651	
Sink Only Price:	£401.50

SUGGESTED UPGRADES	ADD
WDU: Turbo Plus TP-75	£296.00
Plumbing Kit: Siphon 1	£18.50



# **CERAMIC SINKS**


Ceramic sinks have been a popular choice for years and combine well with a variety of work surfaces such as wood, glass and granite. Ceramic sinks have a smooth, impervious surface, which is resistant to all standard household chemicals. It's a very hardwearing choice that stands up to heat, staining and impact with ease.

# **Mythos**

Mythos MTK 611 Ceramic sink & Mythos MTX Chrome tap

MTK ceramic sink measurements may vary +/-1% due to the firing process. We recommend that the sink should be used as a template in all cases.







Upgrade to your ideal tap, full range from page 50

DESIGNER PACK	
Sink: Mythos MTK 611	
Tap: MTX Chrome tap	
Designer Pack Price:	(White) £868.00
Designer Pack Price:	(Black) £940.00
SINK ONLY	
Sink: Mythos MTK 611	
Sink Only Price:	(White) £546.00
Silik Olliy Frice.	(1111110) 20 10100
Sink Only Price:	(Black) £618.00

SUGGESTED UPGRADES	ADD
WDU: Turbo Plus TP-75	£296.00
Plumbing Kit: Siphon 1	£18.50

112.0050.989

# **Mythos**

Mythos MTK 651 Ceramic sink & Mythos MTX Chrome tap

MTK ceramic sink measurements may vary +/-1% due to the firing process. We recommend that the sink should be used as a template in all cases.







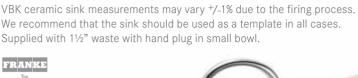
DESIGNER PACK	
Sink: Mythos MTK 651	
Tap: MTX Chrome tap	
Designer Pack Price:	(White) £944.00
Designer Pack Price:	(Black) £1023.00
SINK ONLY	
Sink: Mythos MTK 651	
Sink Only Price:	(White) £622.00
Sink Only Price:	(Black) £701.00

SUGGESTED UPGRADES	ADD
WDU: Turbo Plus TP-75	£296.00
Plumbing Kit: Siphon 2	£26.00

# Franke by V&B

Franke by V&B VBK 651 Ceramic sink & Eiger Chrome tap

We recommend that the sink should be used as a template in all cases. Supplied with 11/2" waste with hand plug in small bowl.











#### Belfast Updated Design










#### Belfast VBK 710 Ceramic sink & Belfast Chrome tap

VBK ceramic sink measurements may vary +/-1% due to the firing process. We recommend that the sink should be used as a template in all cases. Installation shown is for visual reference only. Consult your installer for your particular requirements.





# Belfast Updated Design



VBK ceramic sink measurements may vary +/-1% due to the firing process. We recommend that the sink should be used as a template in all cases. Installation shown is for visual reference only. Consult your installer for your particular requirements.







Sink: Belfast VBK 720	
Tap: Moritz Chrome	
Designer Pack Price:	£854.50
SINK ONLY	
Sink: Belfast VBK 720	

SUGGESTED UPGRADES	ADD
WDU: Turbo Plus TP-75	£296.00
Plumbing Kit: Siphon 2	£26.00



#### STAINLESS STEEL UNDERMOUNT SINKS

For a flawless, uninterrupted countertop aesthetic in your kitchen, an undermount design is a perfect solution. Suitable for solid work surfaces such as granite and wood, a steel undermount sink clips directly underneath the surface to provide a work area that is elegant and hygienic.

Steel undermounts are particularly easy to clean and exceptionally durable, making it an ideal choice for those unwilling to compromise on style or performance.

#### **Peak**

Peak PKX 110 18 + PKX 110 55 Stainless Steel sinks & Bern Chrome tap Cabinet width of 900mm assumes 50mm bridge.







Extra cost £96.00 Stainless Steel Strainer Bowl 112.0066.060

Extra cost £62.00 Chopping Board 112.0079.600

Extra cost £64.00 Rollamat 44 112.0080.355





Upgrade to your ideal tap, full range from	n page 50
DESIGNER PACK	
Sinks: Peak PKX 110 18 + PKX 110 !	55
Tap: Bern Chrome	
Designer Pack Price:	£997.50
SINK ONLY	
Sink: Peak PKX 110 18	
Sink Only Price:	£335.00
SINK ONLY	
Sink: Peak PKX 110 55	
Sink Only Price:	£414.50
SUGGESTED UPGRADES	ADD
Plumbing Kit: Siphon 2	£26.00

#### **Peak**

Peak PKX 160 34-18 Stainless Steel sink & Bern Chrome tap



Extra cost £96.00 Stainless Steel Strainer Bowl 112.0066.060

Chopping Board 112.0079.600











opgrade to your racar tap, rain range in	111 page 00
DESIGNER PACK	
Sink: Peak PKX 160 34-18  Tap: Bern Chrome	
Designer Pack Price:	£858.00
SINK ONLY	
Sink: Peak PKX 160 34-18 Sink Only Price:	£610.00
SUGGESTED UPGRADES	ADD

#### **Peak**

Peak PKX 110 70 Stainless Steel sink & Bern Chrome tap



STAINLESS STEEL Silk



Bowl 112.0066.060



112.0080.355



Upgrade to your ideal tap, full range from page 50

DESIGNER PACK	
Sink: Peak PKX 110 70	
Tap: Bern Chrome	
Designer Pack Price:	£718.00
SINK ONLY	
Sink: Peak PKX 110 70	
Sink Only Price:	£470.00
SUGGESTED UPGRADES	ADD
Plumbing Kit: Siphon 1	£26.00

# Largo

Largo LAX 110 45 Stainless Steel sink & Olympus Chrome tap If fitting into a 500mm cabinet, ensure mounting system can be accommodated.





STAINLESS STEEL

Silk



Upgrade to your ideal tap, full rang	e from page 50
DESIGNER PACK	
Sink: Largo LAX 110 45 Tap: Olympus Chrome Designer Pack Price:	£449.00
SINK ONLY	
Sink: Largo LAX 110 45 Sink Only Price:	£225.50
SUGGESTED UPGRADES	ADD
WDU: Turbo Plus TP-75	£296.00
Plumbing Kit: Siphon 1	£18.50

#### Largo

Largo LAX 110 50-41 Stainless Steel sink & Olympus Chrome tap



STAINLESS STEEL
Silk





Upgrade to your ideal tap, full range from page 50

DESIGNER PACK	
Sink: Largo LAX 110 50-41	
Tap: Olympus Chrome	
Designer Pack Price:	£522.50
SINK ONLY	
Sink: Largo LAX 110 50-41	
Sink Only Price:	£299.00

SUGGESTED UPGRADES	ADD
WDU: Turbo Plus TP-75	£296.00
Plumbing Kit: Siphon 1	£18.50

### Largo

Largo LAX 120 45-30 Stainless Steel sink & Olympus Chrome tap Visual shows flush fit installation. Standard template cut-out for sink is oversized providing flange reveal to allow accessories to fit if required.







Upgrade to your ideal tap, full range f	rom page 50
DESIGNER PACK	
Sink: Largo LAX 120 45-30	
Tap: Olympus Chrome	
Designer Pack Price:	£669.50
SINK ONLY	
Sink: Largo LAX 120 45-30	
Sink Only Price:	£446.00
SUGGESTED UPGRADES	ADI
WDU: Turbo Plus TP-75	£296.00

Plumbing Kit: Siphon 2

£26.00

#### Largo

Largo LAX 120 36-36 Stainless Steel sink & Olympus Chrome tap

Visual shows flush fit installation. Standard template cut-out for sink is oversized providing flange reveal to allow accessories to fit if required.







#### **Kubus**

Kubus KBX 160 34-16 Stainless Steel sink & Mythos MTX Chrome tap

Visual shows flush fit installation. Standard template cut-out for sink is oversized providing flange reveal to allow accessories to fit if required.



Extra cost £80.00
Stainless Steel Strainer
Bowl 112.0014.122



Extra cost £33.00

Stainless Steel Drainer

Extra cost £53.00 Chopping Board 112.0014.124





Extra cost £88.00

Mobile Drainer



STAINLESS STEEL Silk




<b>Sink:</b> Kubus KBX 160 34-16	
Tap: Mythos MTX Chrome	
Designer Pack Price:	£755.00
SINK ONLY	
<b>Sink:</b> Kubus KBX 160 34-16	
Sink Only Price:	£433.00

SUGGESTED UPGRADES	ADD
WDU: Turbo Plus TP-75	£296.00
Plumbing Kit: Siphon 2	£26.00

#### **Kubus**

Kubus KBX 160 55-20 Stainless Steel sink & Mythos MTX Chrome tap

Visual shows flush fit installation. Standard template cut-out for sink is oversized providing flange reveal to allow accessories to fit if required.







Stainless Steel Strainer Bowl 112.0014.123







Extra cost £53.00 Chopping Board 112.0014.124 Mobile Drainer 112.0188.651





Upgrade to your ideal tap, full range from page 50

DESIGNER PACK	
<b>Sink:</b> Kubus KBX 160 55-20	
Tap: Mythos MTX Chrome	
Designer Pack Price:	£814.00
SINK ONLY	
<b>Sink:</b> Kubus KBX 160 55-20	
Sink Only Price:	£492.00

SUGGESTED UPGRADES	ADD
WDU: Turbo Plus TP-75	£296.00
Plumbing Kit: Siphon 2	£26.00

# **Hydros**

Hydros HDX 160 34-15 Stainless Steel sink & Bern Chrome tap

Visual shows flush fit installation. Standard template cut-out for sink is oversized providing flange reveal to allow accessories to fit if required.



Extra cost £59.00 Strainer Bowl Stainless Steel 112.0281.981





Extra cost £39.00

Sanitized Chopping

Board 112.0284.156



















DESIGNER PACK	
Sink: Hydros HDX 160 34-15	
Tap: Bern Chrome	
Designer Pack Price:	£647.00
SINK ONLY	
<b>Sink:</b> Hydros HDX 160 34-15	
	£399.00

SUGGESTED UPGRADES	ADD
WDU: Turbo Plus TP-75	£296.00
Plumbing Kit: Siphon 2	£26.00



#### **CERAMIC AND GRANITE UNDERMOUNT SINKS**


With no countertop lip, there is nothing to break the smooth flow of your solid granite or wood worksurface with an undermount sink.

A granite undermount sink provides a subtle complement to your kitchen design, or alternatively create a bold contrast to granite surfaces with the striking aesthetic of a ceramic sink. Either option represents a hardwearing, durable choice that looks great and works hard in your kitchen.

#### **Kubus**

Kubus KBG 110 16 + KBG 110 50 Fragranite sinks & Mythos MTX Chrome tap Cabinet width of 800mm assumes bridge of 50mm.







Oyster **NEW** 

Upgrade to your ideal tap, full range from page 50

Sinks: Kubus KBG 110 16 + KB	G 110 50
Tap: Mythos MTX Chrome	
Designer Pack Price:	£843.00
SINK ONLY	
Sink: Kubus KBG 110 16	
Sink Only Price:	£196.00
SINK ONLY	
Sink: Kubus KBG 110 50	
Sink Only Price:	£325.00

SUGGESTED UPGRADES	ADD
WDU: Turbo Plus TP-75	£296.00
Plumbing Kit: Siphon 2	£26.00

#### **Kubus**

Kubus KBG 110 16 + KBG 110 34 Fragranite sinks & Mythos MTG Chrome tap Cabinet width of 600mm assumes bridge of 50mm.









10 ) 1/ 0	1 0
DESIGNER PACK	
Sinks: Kubus KBG 110 16 + KBG 1	10 34
Tap: Mythos MTG Chrome Onyx	
Designer Pack Price:	£812.00
SINK ONLY	
Sink: Kubus KBG 110 16 Sink Only Price:	£196.00
SINK ONLY	
Sink: Kubus KBG 110 34 Sink Only Price:	£287.50

SUGGESTED UPGRADES	ADD
WDU: Turbo Plus TP-75	£296.00
Plumbing Kit: Siphon 2	£26.00

#### **Kubus**

Kubus KBG 160 Fragranite sink & Mythos MTX Chrome tap









Upgrade to your ideal tap, full range from page 50

DESIGNER PACK Sink: Kubus KBG 160	
Tap: Mythos MTX Chrome	
Designer Pack Price:	£700.50
SINK ONLY	
Sink: Kubus KBG 160	
Sink Only Price:	£378.50
SUGGESTED UPGRADES	ADD

SUGGESTED UPGRADES	ADD
WDU: Turbo Plus TP-75	£296.00
Plumbing Kit: Siphon 2	£26.00

# Franke by Villeroy & Boch

Franke by V&B VBK 110 50 Ceramic sink & Eiger Chrome tap

This sink cannot be fitted with a reveal due to unglazed flange. VBK ceramic sink measurements may vary  $^{+}$ /-1% due to the firing process. We recommend that the sink should be used as a template in all cases.







Black



Sink: Franke by V&B VBK	110 50
Tap: Eiger Chrome	
Designer Pack Price:	(White) £603.00
Designer Pack Price:	(Black) £680.50
SINK ONLY	
Sink: Franke by V&B VBK	110 50
Sink Only Price:	(White) £411.50
Sink Only Price:	(Black) £489.00

# Franke by Villeroy & Boch

Franke by V&B VBK 110 21 + VBK 110 33 Ceramic sinks & Eiger Chrome tap

These sinks cannot be fitted with a reveal due to unglazed flange. Cabinet width of 900mm assumes 50mm bridge. VBK ceramic sink measurements may vary +/-1% due to the firing process. We recommend that the sink should be used as a template in all cases.







Upgrade to your ideal tap, ful	I range from page 50
DESIGNER PACK	
Sinks: Franke by V&B VBk	( 110 21 + VBK 110 33
Tap: Eiger Chrome	
Designer Pack Price:	(White) £839.00
Designer Pack Price:	(Black) £1010.00
SINK ONLY	
Sink: Franke by V&B VBK	110 21
Sink Only Price:	(White) £282.50
Sink Only Price:	(Black) £365.00
SINK ONLY	
Sink: Franke by V&B VBK	110 33
Sink Only Price:	(White) £365.00
Sink Only Price:	(Black) £453.50
SUGGESTED UPGRADES	ADD

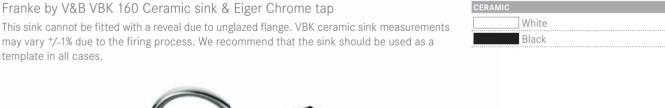
£296.00

£26.00

### Franke by Villeroy & Boch

Franke by V&B VBK 160 Ceramic sink & Eiger Chrome tap

may vary +/-1% due to the firing process. We recommend that the sink should be used as a template in all cases.







WDU: Turbo Plus TP-75

Plumbing Kit: Siphon 2



Sink: Franke by V&B VBK	160
Tap: Eiger Chrome	
Designer Pack Price:	(White) £679.50
Designer Pack Price:	(Black) £769.50
SINK ONLY	
Sink: Franke by V&B VBK	160
Sink Only Price:	(White) £488.00
Sink Only Price:	(Black) £578.00

SUGGESTED UPGRADES	ADD
WDU: Turbo Plus TP-75	£296.00
Plumbing Kit: Siphon 2	£26.00

#### Rotondo

Rotondo RUX 110 Stainless Steel sink & Olympus Chrome tap

Visual shows flush fit installation. Standard template cut-out for sink is oversized





Extra cost £37.00 Drainer Basket White



Extra cost £106.50

Stainless Steel Drainer Basket 112.0050.639



Extra cost £53.00 Extra cost £64.00 Bamboo Chopping Rollamat 40 Board 112.0154.645

















Upgrade to your ideal tap, full range from page 50

DESIGNER PACK	
Sink: Rotondo RUX 110	
Tap: Olympus Chrome	
Designer Pack Price:	£460.50
SINK ONLY	
Sink: Rotondo RUX 110	
	£237.00

SUGGESTED UPGRADES	ADD
WDU: Turbo Plus TP-75	£296.00
Plumbing Kit: Siphon 1	£18.50

#### Rotondo

Rotondo RUG 110 Fragranite sink & Olympus Chrome tap



Extra cost £37.00 Drainer Basket White 112.0050.254



Extra cost £106.50 Stainless Steel Drainer Basket 112.0050.639





Extra cost £64.00









DESIGNER PACK	
Sink: Rotondo RUG 110  Tap: Olympus Chrome	
SINK ONLY	
Sink: Rotondo RUG 110	
Sink Only Price:	£262.50

SUGGESTED UPGRADES	ADD
WDU: Turbo Plus TP-75	£296.00
Plumbing Kit: Siphon 1	£18.50

#### **Rotondo**

#### Rotondo RUK 110 Ceramic sink & Olympus Chrome tap

Rotondo ceramic sink and drainer measurements may vary  $^+$ /-1% due to the firing process. We recommend that the sink and drainer should be used as a template in all cases.







DESIGNER PACK	
Sinks: Rotondo RUK 110	
Tap: Olympus Chrome	
Designer Pack Price:	(White) £650.00
Designer Pack Price:	(Black) £730.00
SINK ONLY	
SINK ONLY Sink: Rotondo RUK 110	
	(White) £426.50
Sink: Rotondo RUK 110	(White) £426.50 (Black) £506.50

SUGGESTED UPGRADES	ADD
WDU: Turbo Plus TP-75	£296.00
Plumbing Kit: Siphon 1	£26.00



# TIME IS PRECIOUS, MAKE THE MOST OF IT

The Minerva boiling water tap from Franke turns the humble kitchen tap into the ultimate timesaving, space-saving device. Featuring cutting-edge technology, and the very best in modern design, the Minerva delivers instant hot, cold and boiling water in a single tap to ensure it can be installed in new and existing kitchens.

Multiple patents make the Minerva a unique, convenient and safe device. Both the spout and operating handle are insulated, while a two-step safety handle provides ease of use with security as standard. The Minerva is the best-selling 3-in-1 boiling water tap on the market and more and more people are discovering that it's the one kitchen item they simply can't do without.




#### 100°C water. No waiting

The Minerva system utilises a space-saving water tank that fits discreetly into your kitchen so that boiling water is always ready when you need it. Unlike a kettle, it only uses what is required and has a silent heating operation.



Boiling water on demand





#### THE MINERVA SYSTEM

Featuring 4 different models, the Minerva boiling water system is safe, convenient and easy to maintain. Like the rest of the Franke range, there are multiple options and configurations at your disposal to fit in with your needs and your lifestyle.

#### A range of models to choose from

Not only does the Minerva system offer conventionally manufactured taps, but for the really discerning customer, Franke offers the Minerva Helix and Mondial models, which are crafted from solid stainless steel to complement your sink and provide an unparalleled finish.



All Minerva 3-in-1 taps incorporate a 2-step safety control to avoid accidental activation. The handle is also spring-loaded so the flow of boiling water is instantaneously cut off upon release of the handle. The boiling water and mixed water are provided through completely separate channels inside the tap, ensuring the normal hot/cold function is never mixed with boiling water.

#### 5 Litre Horizontal Heating Tank

Discreet and suitable for almost any kitchen, the horizontal water heating tank sits neatly under the standard 150mm cabinet plinth, freeing up much-needed cupboard space. This tank is supplied with all Minerva taps.

Please note: The Franke Minerva range of taps require a minimum water pressure of 1.5 bar hot and 1.5 bar cold to function correctly, please consult your plumber or installer before purchase.





See the Minerva boiling water tap in action at franke.co.uk/minerva





100°

Minerva Irena





This is a domestic appliance only. The warranty will only be validated when it is used in a domestic environment.







#### FRANKE FILTERFLOW RANGE

Franke pioneered multi-tasking kitchen taps and today, our beautifully designed FilterFlow range of taps, which dispense hot, cold and filtered water, are considered the blueprint for taps that go that little bit further. Combining the considered beauty of our most stylish designs and the technologically advanced ceramic water filtration system of the Franke FilterFlow family, the products in the Franke Specialist range are the perfect addition to any modern kitchen. These desirable taps are a





Stainless Steel housing with bayonet fitting

stunning complement to many of the Franke sinks in the range, creating a coordinated look with effortless style. Franke FilterFlow taps deliver hot, cold and filtered water using an advanced ceramic cartridge. This water filtration system is protected by a robust stainless steel housing on all Franke FilterFlow taps where indicated, adding reassuring durability to elegant aesthetics. Or why not consider the contemporary stand-alone Franke FilterFlow Mini model, which dispenses filtered water.

Please note: The Franke FilterFlow range of taps require a minimum water pressure of 1 bar hot and 1 bar cold to function correctly, please consult your plumber or installer before purchase



For more comprehensive information visit the FilterFlow section of our website at <a href="mailto:franke.co.uk/filterflow">franke.co.uk/filterflow</a>





### Franke FilterFlow Kubus











#### Franke FilterFlow Olympus





# Franke FilterFlow Corinthian









Chrome

SilkSteel

#### Franke FilterFlow Mini





£611.50

£661.00





#### FRANKE FILTERFLOW HAND SPRAY RANGE

All the superb benefits of Franke FilterFlow with the added feature of a separate pull-out Hand Spray, the Franke FilterFlow Hand Spray system is for kitchens that demand that little bit more.

The precision engineered taps in this range boast the full complement of features that are present in the Franke FilterFlow range – including its advanced water filtration system – but also offers an additional Pull–Out Hand Spray which is usually fitted into a solid surface worktop.

The standard length of hose for the hand spray is 1 metre, however the amount that the hose will pull out is determined by the position of the hand spray in the worktop.

The ideal hygienic kitchen solution, the spray is perfect for rinsing food as part of meal preparation and dispenses hot, cold or mixed water from the main supply. Each spray is also specifically designed to reflect the aesthetic of the particular tap that it accompanies.

Please note: The Franke FilterFlow HandSpray range of taps require a minimum water pressure of 1 bar hot and 1 bar cold to function correctly, please consult your plumber or installer before purchase.



For more comprehensive information visit the FilterFlow section of our website at <a href="franke.co.uk/filterflow">franke.co.uk/filterflow</a>















#### SPECIALIST TAP RANGE

The Franke Specialist tap range is a technically and aesthetically advanced collection offering a wide choice of taps to suit every style of kitchen.

#### Portfolio 55 Taps

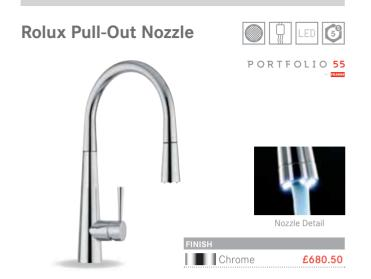
Designed for a discerning clientele, this collection has styles and attributes to meet every taste. Franke is so confident of the quality and manufacture of these models, that we guarantee them for 5 years on the finish and 5 years on parts.

# PORTFOLIO 55

#### Solid Stainless Steel Taps

Those desiring the ultimate in natural beauty and robust durability need to look no further than the Franke Solid Stainless Steel taps within the Portfolio 55 range. These taps will perfectly match your sink for a completely coordinated space.




























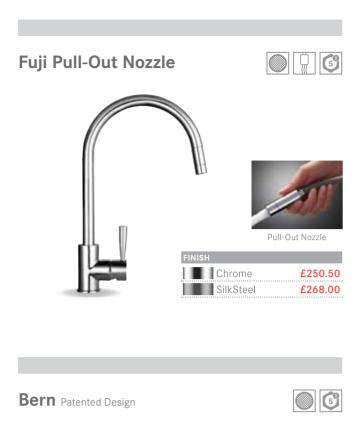


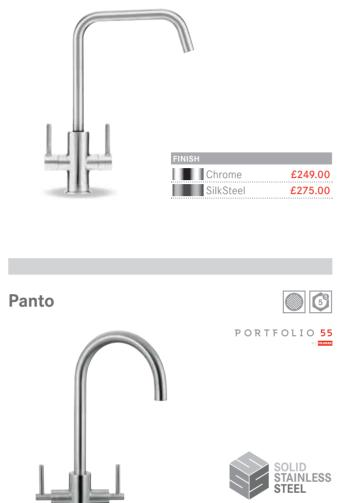


Star









Maris

NEW 5º



FINISH Chrome

SilkSteel

£248.00

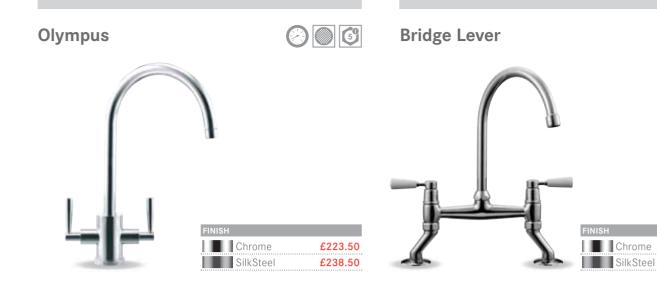
£281.50




FINISH

Stainless Steel

£241.00







£213.50

£229.50

#### **Rotaflow**







#### Tap Brace

The tap brace is installed under the sink and connects the tap to the worktop for extra support. It has a variable collar to ensure it will fit any model of tap and can be used on any stainless sink.

	PRICE
133.0026.896	£12.50



#### Soap Dispenser

The Franke Soap Dispenser provides a fast and easy to operate hand pump for all liquid soaps. It fits neatly and unobtrusively alongside sinks in the worktop, its design carefully chosen to complement the Specialist tap range.

	PRICE
Chrome 119.0049.852	£67.50
SilkSteel 119.0049.853	£74.00



#### Waste Bin

The Franke Waste Bin is an inset stainless steel system with a standard 12 litre polyethylene container. This clever feature fits flush with the worktop, allowing you to scoop in waste with ease. Replace the cover and the unit is concealed with odours safely sealed inside.

	PRICE
134.0035.042	£225.00



### KITCHEN SOLUTIONS

Franke innovation doesn't end with sinks and taps. We strive to make your life easier in every aspect of your kitchen with a range of convenient and practical kitchen solutions. From dealing with unsightly household waste in a hygienic manner to effortlessly sorting waste for recycling, they are designed to save time and to incorporate kitchen essentials discreetly into kitchen units, so that you can maintain a clean, uncluttered aesthetic in your kitchen.

#### FRANKE WASTE SORTERS

Fitting neatly into most 500mm and 600mm cabinets Franke waste systems feature separate plastic containers to sort domestic waste into different categories such as food, cans, plastic and paper. A lid closes over the bins to contain any odours. Franke Sorters are the natural alternative to the conventional waste bin.

#### Soft-Close Drawer Systems

The Franke 350 Series Waste Sorters have been designed to be installed into modern soft-close drawer systems including Blum, Hettich and Grass. Sorter 350-50 and 350-60 models can only be used in conjunction with soft-close drawer systems i.e. not suitable for standard cabinets.

- Soft-close drawer system
- Accommodated in cabinet floor
- · System lid with integrated charcoal filter





PRICE	
£183.00	Sorter 350-60
£18.50	Collect Bag 133.0038.258

#### Standard Door Systems

The Sorter Solo 50 and Solo 60 are mounted on a standard cabinet side wall to offer a convenient waste solution, featuring a system lid with integrated charcoal filter.

The Franke 700 Series Sorter Systems are a useful addition to any kitchen with standard doors, fitting neatly into 500mm and 600mm kitchen base units. The 700 Series is available as either a foot-activated 'KickMatic' model or the easy-to-use hand-operated 'Motion' soft-close mechanism. Each bin has a handle that can also be used to secure waste bags. The roll-out carrier is fully waterproof, simple to dismantle and easy to clean.







- Standard door system
- Mounted on standard cabinet side wall

#### Sorter Solo 50

Sorter 350-50



PRICE	
£97.50	Sorter Solo 50

#### Sorter Solo 60

£146.50



	PRICE
Sorter 350-60	£110.00

#### Sorter 700 M45 Motion Sorter 700 K45 KickMatic

Cabinet width 450mm 1 x 18L and 2 x 8L bins



18	3L
8L	8L

	PRICE
Sorter 700 M45 Motion	£239.00
Sorter 700 K45 KickMatic	£249.00

#### Sorter 700 M60 Motion Sorter 700 K60 KickMatic

Cabinet width 600mm 2 x 8L and 2 x 18L bins



18L	. 8L
8L	18L

	PRICE
Sorter 700 M60 Motion	£239.00
Sorter 700 K60 KickMatic	£249.00



# 100 TO 10

#### Waste Disposal Unit Turbo Plus TP-50





# Waste Disposal Unit WDU Turbo Plus TP-75





FEATURES	
Feed:	Continuous*
Motor Horsepower	: 3/4 HP
Motor Speed RPM:	2700
Motor Type: High Torque Dual Magnetic	
Air Switch:	Integral
Mounting System:	Professional 3-bolt
Warranty:	10 Years
	PRICE
	£296.00

#### WASTE DISPOSAL UNITS

A choice of four units designed to free the kitchen of unsightly and unhygienic organic household waste. Each unit is the essential add-on for ensuring that all Franke appliances and work surfaces remain looking immaculate.

Thanks to a unique, permanent magnet motor, Franke Turbo Waste Disposal Units reach high speed in a split second, producing more torque per kilo than any other of its type. Whilst running water through the unit, food waste is instantly liquefied into fine particles that are easily flushed through the pipework system.

- \*Continuous Feed models are operated by an Air Switch (or alternative) and waste food is fed through the open neck of the unit.
- \*\*Batch Feed model is activated by loading the chamber and rotating the WDU plug. Batch Feed model not compatible with ceramic sinks.

In both cases, a continuous supply of water is necessary whilst the WDU is in use. Member of REPIC for WEEE Regulations. EEE producer Registration number - WEE/DG0059TT.

An extended flange is available from service agents at extra cost if required when fitting to certain sinks.

When fitting a WDU to a single bowl model sink, it may be necessary to purchase an adaptor from the sink overflow, available from our service agents.

#### Waste Disposal Unit Turbo Plus TP-125





FEATURES	
Feed:	Continuous*
Motor Horsepower:	1.25 HP
Motor Speed RPM:	2800
Motor Type: High Torque Dual Magnetic	
Air Switch:	Integral
Mounting System: Prof	essional 3-bolt
Warranty:	Lifetime
	PRICE
	£367.00

#### Waste Disposal Unit Turbo Plus TP-125B





,	
FEATURES	
Feed:	Batch**
Motor Horsepower:	1.25 HP
Motor Speed RPM:	2800
Motor Type: High Torque D	ual Magnetic
Air Switch:	N/A
Mounting System:	EZ Mount
Warranty:	10 Years
	PRICE
	£329.50



#### **CHOOSING YOUR FRANKE HOOD**

The kitchen hood is not simply a functional item to remove steam and odours. The right choice can enhance the whole look of a kitchen, providing a dramatic design statement or an understated complement to the overall aesthetic. As you'd expect from a Franke product, every hood in our range achieves the very highest standard of quality and technical excellence, combined with exceptional attention to detail and finish.

The range offers a true diversity of options; from ceiling, downdraft and wall mounted installation to designs particularly suited for use with an island unit. Powerful, quiet and modern in styling, they provide the optimum environment to create exceptional cooking.

Apart from the different style options, the main factor determining choice of hood is the size of the kitchen. The hood must be powerful enough to change the air in the room 10 times an hour, when in operation.



Typical kitchen volume example:

X = 4m Y = 4m Z = 2.5m

#### Optimum Rate of Airflow

To decide which hood to choose, first calculate the volume of the room. This figure can be arrived at by multiplying room length x width x height. So a kitchen that is  $4 \times 4 \times 2.5$  metres has a volume of  $40\text{m}^3$ . (see diagram).

This room volume figure is then further multiplied by 10 to obtain the optimum rate of airflow for that room, based on the need to change the air ten times an hour. So our kitchen of  $40\text{m}^3 \times 10 = 400$  – meaning it would require an extraction rate of  $400\text{m}^3/\text{h}$  for efficient ventilation of the room. For optimum extraction capability ensure that the hood width is equivalent or greater than the width of your hob.

#### **INSTALLATION TYPES**



#### Ceiling Hoods

As the name suggests, the hood is installed directly into the ceiling and represents an understated choice, which can lend a more open feel to a kitchen.



#### Island Hoods

In larger kitchens boasting an island cooking area, an island hood is the perfect complement to create a focal point to the space.



#### Wall Mounted Hoods

Venting directly out of the wall, or set to recirculating mode, wall mounted hoods offer a wide range of styles to suit your individual kitchen, each with innovative features and a premium finish.



#### Downdraft Hood

For those wishing to make a real design statement, or just looking for something a little different, look no further than a downdraft hood. Featuring cutting-edge technology, the hood provides powerful yet quiet extraction when needed, then subtly retracts directly into the kitchen worktop at the touch of a button when not in use.

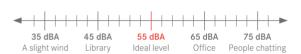
#### HOODS FEATURES AND BENEFITS IN DETAIL

Each hood in the Franke range has a unique set of features designed to make your life easier and make the cooking experience more enjoyable. Here you can discover which hood is just right for you.

# Sound Insulation (4) (4)

To assist in your choice of Franke hood we have used symbols as a guide to the relative noise level you may expect in a typical sized kitchen, where an optimum noise level of 55 decibels is ideal.

Effective sound insulation is important in ensuring a calm, welcoming kitchen environment. Whether it's sound dampening comfort panels in perimetric units or the silent kit cushions inside the central unit of other extractors, you can be sure of unrivalled noise reduction performance in all Franke hoods.



#### Hood Decibel Rating (db(A) at 400m³/h)



#### Washable Filters

All of the filters in Franke hoods are washable which extends their life-span and preserves their efficiency. The filters can be conveniently removed and require no special cleaning products to get them back in pristine condition. Just put them in the dishwasher.

### Filtering Function

Where a Franke hood is installed in an environment where no external flue is available, fumes can be managed by recycling the air going into the unit. These models utilise the latest charcoal filters to trap undesired odours.

#### **Control Types**

Franke hoods offer a variety of technologically advanced control systems that combine ease of use with striking aesthetics. The various units possess either functional push button, electronic, or the sleek smooth look of a touch control system. Even a remote control is an option on some models.



Ghost controls

Extraction Speed Settings 3 4 3: 4: All Franke hoods come fully equipped with a variety of

speed settings, ranging from 3 up to an 8 speed model. Some units also include an intense setting, for short, powerful bursts to remove unpleasant odours as quickly as possible.

#### Automatic Cut Off Timer



Large, modern kitchens combined with the reduced noise of Franke hoods make it easy to forget that the hood is running. To put your mind at rest, we equip our products with an automatic cut off timer. This feature is also extremely useful for those who wish to leave the extractor running for a short while after leaving the kitchen to remove any lingering smells.

# Continuous 24 hour Ventilation 24



Keep your kitchen feeling fresh and clear of unwanted odours with the 24 hour ventilation function which provides a constant flow of clean air running through the room at various intervals.

## Perimetric Extraction

Perimeter method extraction offers superior levels of efficiency, with air flowing around the edges of the hood panels. Based on the principles of the Venturi effect, air accelerates as it passes through the constricted space, then decreases immediately as it enters the hood, providing terrific extraction without requiring added pressure.





# Digital Display

Utilising the latest in digital technology, Franke offer simple and versatile controls for the hood. Attractively illuminated digital displays are features of some of the more advanced electronic and touch controlled units.

#### Charcoal Filters



Required on all recycling hood units, charcoal filters are used to catch unwanted odours and are supplied in either circular or square format, depending on the model. Please check models for configuration.

Filter A £17.50 (Inc. VAT) 112.0016.755

Filter B £17.50 (Inc. VAT) 112.0016.756

Filter C £19.00

Filter D £19.00 (Inc. VAT) 112.0056.032 (Inc. VAT) 112.0017.738

Filter E £169.00

(Inc. VAT) 112.0262.703

# Types of Motor ENERGY PRO+ BL



Whether it's the excellent Brushless (BL), the high performance ENERGY or the unbeatable quiet and efficient PRO+ Motor, you can always expect quality, reliability and superb power from your Franke hood.

# Comfort Light

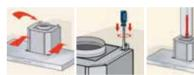


Reduced hood light intensity at the touch of a button, giving a more subdued ambient light in the kitchen area. Thanks to its low level of energy consumption, the comfort light can be left on for long periods of time.

# Easy-Fit System



With the innovative easy-fit system, installing a hood becomes a simple task. The hood slides right into the centrally mounted core, giving superb accessibility for maintenance, plus the ability to clean quickly and easily without the need for technical assistance.



# Filter Saturation Indicator F



Ensuring that a Franke hood is always operating at its optimum performance level is simple with a function that indicates when the filters require maintenance. The metal filters on Franke hoods can be easily cleaned in a dishwasher, whilst the indicator also notifies when to replace charcoal filters when fitted.

### Remote Control



Some Franke hoods offer the option of remote control operation, for the ultimate in technological luxury in the kitchen.



£44.00 (Inc. VAT) 112.0174.991 Requires 2 x AAA Batteries (not included)



#### THE GALAXY CEILING HOOD RANGE

Increasingly the kitchen is becoming the centre piece of the home, so more and more the need for efficient extraction is becoming a prime requirement.

Galaxy Hoods are unobtrusive and efficiently provide all the extraction capabilities required. Two models are available to suit most requirements and typical examples of installation are provided on page 81.

Both models are supplied with a remote control.

# Galaxy/3 Energy FX 1000 WM



















WM = Without Motor (Separate remote motor) Price shown is inclusive of separate motor and frame.

The motor is provided separately and must be installed at a distance between 3 and 6 metres from the hood. See page 81 for installation examples.

### GALAXY/3 ENERGY FX 1000 WM

Model: FGA/3 E FX 1000 CE XS WM

Width: 100cm

Price: £1419.00

# Galaxy Slim/3 Energy FX 1000





















Integrated motor.
Minimum 300mm gap above ceiling is required.

### GALAXY SLIM/3 ENERGY FX 1000

Model: FGAS/3 E FX 1000 CE XS

Width: 100cm

Price: £1579.00

For installation suggestions see page 81



# THE ISLAND HOODS RANGE

An island hood makes a statement. The perfect complement to an island unit hob, it is a design feature that becomes a kitchen focus. Installed from the ceiling, island hoods look great from all aspects.

The Franke range includes the cylindrical Tube Island and the geometric Glass Linear Island models, both of which have a host of features and offer excellent extraction performance, as you would expect from a Franke product.

# **Tube Island**





TUBE ISLAND	
Model: FTU 3807 I XS 77H V2	110.0275.401
Width: ø37cm	
Price:	£1119.00
Glass Kit	112.0016.761
Width: 90cm	
Price:	£315.00

(90) 3: ENERGY -B- (4))

# **Glass Linear Island**



GLASS LINEAR ISLAND	
Model: FGL 915 I XS	110.0152.543
Width: 90cm	
Price:	£799.00



# **DOWNDRAFT HOOD**

For those who want the ultimate in minimalist design the Franke Downdraft Hood is the perfect option. The hood is positioned behind the hob and rises from the worktop at the touch of a button. The downdraft hood is an extremely attractive feature in any kitchen yet allows for an unobtrusive, subtle kitchen style.

The motor for the Downdraft hood is situated in the cabinet underneath the hob which can be vented through an external wall, or set-up in re-circulatory mode.

### **Downdraft**





DOWNDRAFT	
Model: FDW 908 IB XS	110.0260.620
Width: 88cm	
Price:	£2095.00







# WALL MOUNTED HOODS

When your kitchen layout requires a wall mounted hood our most extensive range of styles and features are available to you. All of our wall mounted hoods can be installed to vent out through an external wall or alternatively installed to work in recirculating mode filtering the air and returning it back into the kitchen.

For complete synergy in your kitchen design, consider the new ultra-modern Sinos hood which perfectly complements the Sinos sink and tap.

### **Sinos**





SINOS BLACK	
Model: FSN 908 BK A-CH	110.0310.2
Width: 90cm	
Price:	£1549.0
SINOS WHITE	
Model: FSN 908 WM A-CH	110.0310.2
Width: 90cm	
Price:	£1549.0

(90) 8 BL A 24 T A F 5

# **Swing**





















SWING BLACK	
Model: FSW 918 TC W BK XS-CH V2	110.0277.553
Width: 90cm	
Price:	£2089.00
SWING WHITE	
Model: FSW 918 TC W WH XS-CH V2	110.0277.573
Width: 90cm	
Price:	£2019.00

# Roller





ROLLER	
Model: FRO 918 BK-CH	110.0310.271
Width: 90cm	
Price:	£1389.00

# Maris





MARIS	
Model: FMA 905 BK	110.0277.793
Width: 90cm	
Price:	£945.00
Chimney Kit (for ducted installation)	112.0197.447
Price:	£96.00

# **Tube Wall**





TUBE WALL	
Model: FTU 3807-P XS 70H	110.0044.054
Width: ø37cm	
Price:	£915.00
GLASS KIT	
	112.0016.760
Width: 90cm	
Price:	£308.00

(120) 4: BL BL (10)

# **Decorative Format**



DECORATIVE FORMAT	
Model: FDF 12274 XS-CH	110.0277.726
Width: 120cm	
Price:	£869.00

# **Glass Curved**





GLASS CURVED 60	
Model: FGC 615 XS	110.0152.529
Width: 60cm	
Price:	£399.00
GLASS CURVED 90	
Model: FGC 906 XS-CH	110.0029.822
Width: 90cm	
Price:	£499.00

# **Glass Linear**





GLASS LINEAR 70	
Model: FGL 7015 XS	110.0152.537
Width: 70cm	
Price:	£349.00
GLASS LINEAR 90	
Model: FGL 9015 XS	110.0152.538
Width: 90cm	
Price:	£399.00

460) 490) 3 A ENERGY (4))

### **Decorative Soft**





### **Decorative**





DECORATIVE 60	
Model: FDL 664 XS	110.0017.937
Width: 60cm	
Price:	£199.00
DECORATIVE 70	
Model: FDL 764 XS	110.0015.212
Width: 70cm	
Price:	£229.00
DECORATIVE 90	
Model: FDL 964 XS	110.0015.213
Width: 90cm	
Price:	£259.00

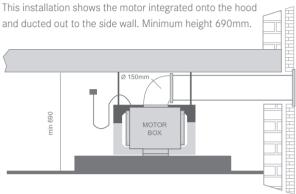
# GALAXY CEILING HOODS INSTALLATION SUGGESTIONS FOR REMOTE MOTOR\*

The motor can be fitted remotely in a number of different options, some of which are shown below.

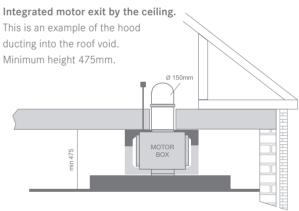
# EXAMPLE 1 Offset motor exit by the wall. This example is for when the motor is situated away from the exterior wall. Minimum height 400mm.

### **EXAMPLE 2**

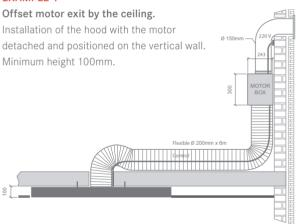
Integrated motor exit by the wall.



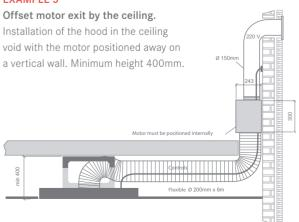
### **EXAMPLE 3**




### EXAMPLE 4



### **EXAMPLE 5**



<sup>\*</sup>Ducting not included



# **TECHNICAL SPECIFICATIONS**

A comprehensive overview of all products in the Franke Specialist range, incorporating dimensions, formats and available finishes.

Sink specifications 83-88
Tap specifications 89-90
Hoods specifications 91-95
Kitchen Solutions 96-97

				Dimensions (mm)	)	Ins	tallat	ion					
Stainless St	eel Inset Sinks	Cabinet Size	Overall Size	Bowl Size(s)	Cut out Size	Inset	Undermount	Belfast	Plumbing Kit	Finish	& Colour options	FUN Number	Sink only Price
Ariane ARX 670		1000	1000 x 510	350 x 435 x 175 170 x 320 x 120 350 x 435 x 175	984 x 494 cr=20	_			\$3		Silk	101.0151.685	£583.00
Centinox CEX 210	SSI	600	555 x 465	500 x 410 x 200	537 x 447 cr=20	-			S1		Silk	127.0273.348	£613.00
Compact Plus CPX P 610		450	400 x 480	340 x 420 x 175	384 x 464 cr=20				S1		Silk	101.0018.203	£208.50
Compact Plus CPX P 611 780		450	780 x 500	340 x 420 x 175	764 x 484 cr=20	=			S1	1430	Silk	LHD 101.0182.232 RHD 101.0182.233	£309.00
Compact Plus CPX P 611 965		450	965 x 500	340 x 420 x 175	949 x 484 cr=20				S1		Silk	LHD 101.0182.322 RHD 101.0182.324	£339.00
Compact Plus CRX P 651		600	965 x 500	340 x 420 x 175 165 x 300 x 130	949 x 484 cr=20	=			S2	1490	Silk	REV 101.0049.180	£366.00
Compact Plus CPX P 621		800	1120 x 500	340 x 420 x 175 300 x 340 x 160	1104 x 484 cr=20	_			S2		Silk	LHD 101.0046.428 RHD 101.0046.427	£499.00
Compact Plus CPX P 652		600	1325 x 500	340 x 420 x 175 165 x 300 x 130	1309 x 484 cr=20	-			S2		Silk	LHSB 101.0182.240	£576.50
Galassia GAX 611	[0]	600	1000 x 500	450 x 400 x 190	980 x 480 cr=20				S1	490	Silk	LHD 101.0022.272 RHD 101.0022.271	£195.50
Galassia GAX 621	00	900	1160 x 500	450 x 400 x 190 300 x 340 x 170	1140 x 480 cr=20	-			S2		Silk	LHD 101.0068.483 RHD 101.0082.345	£278.50
Hydros HDX 614		450	860 x 510	340 x 435 x 175	844 x 494 cr=20				S1		Silk	LHD 101.0314.563 RHD 101.0314.567	£399.00
Hydros HDX 654	6	600	965 x 510	340 x 435 x 175 155 x 340 x 120	949 x 494 cr=20	-			S2	490	Silk	LHD 101.0314.562 RHD 101.0314.564	£449.00
Largo LAX 211 W 36		600	1000 x 520	360 x 390 x 175	987 x 507 cr=10-20				S3	16301	Silk	LHD 127.0315.073 RHD 127.0315.075	£749.00
Largo Butler		300	220 x 470	137 x 220 x 211 149 x 101 x 230	204 x 454 cr=0-20	-			S2		Silk	134.0299.003	£279.00
Laser LSX 611		500	895 x 510	390 x 445 x 175	882 x 497 cr=10 Utilise template	=			S1		Silk	LHD 101.0066.683 RHD 101.0066.686	£310.00

CR = Corner Radius

				Dimensions (mm)		Ins	tallat	ion					
		Cabinet Size	Overall Size	Bowl Size(s)	Cut out Size			Belfast	Plumbing Kit	Finish	& Colour options	FUN Number	Sink only Price
Laser LSX 651	00	600	990 x 500	350 x 435 x 175 160 x 300 x 120	977 x 487 cr=10 Utilise template				S2	ligo:	Silk	LHD 101.0066.688 RHD 101.0066.690	£401.00
Mythos MMX 611	0	500	1000 x 520	450 x 400 x 175	989 x 509 cr=20	-			S1		Silk	LHD 101.0051.470 RHD 101.0051.471	£525.00
Mythos MMX 651	00	600	1000 x 520	340 x 400 x 175 160 x 400 x 130	989 x 509 cr=20	-			S2	llykii	Silk	LHD 101.0051.473 RHD 101.0051.475	£612.50
Mythos MMX 661	0 0	600	1000 x 520	340 x 400 x 175 160 x 400 x 130	989 x 509 cr=20	-			S2	Mylot	Silk	LHD 101.0051.477 RHD 101.0051.478	£612.50
Mythos Slim-Top MMX 211	0	500	1000 x 520	450 x 400 x 175	991 x 511 cr=10	-			S1		Silk	LHD 127.0184.975 RHD 127.0184.988	£577.50
Mythos Slim-Top MMX 251	00	600	1000 x 520	340 x 400 x 175 160 x 400 x 130	991 x 511 cr=10	-			S2	lly) o	Silk	LHD 127.0185.009 RHD 127.0185.010	£674.00
Mythos Slim-Top MMX 261	0 0	600	1000 x 520	340 x 400 x 175 160 x 400 x 130	991 x 511 cr=10				S2	lly))	Silk	LHD 127.0185.021 RHD 127.0185.022	£674.00
Planar Slim-Top PPX 211	0	600	1000 x 510	470 x 410 x 200	980 x 492 cr=20	-			S1		Silk	LHD 127.0203.465 RHD 127.0203.464	£654.00
Planar Slim-Top PPX 251	0 0	600	1000 x 510	340 x 410 x 200 160 x 410 x 155	980 x 492 cr=20				S2	lly))	Silk	LHD 127.0203.468 RHD 127.0203.467	£784.50
Rondo RNX 610	<b>3</b>	500	Ø339	Ø339 x 150 depth	Ø324				S1	Hille	Brushed	113.0159.657	£170.50
Rotondo RBX 610	0	500	Ø440	Ø395 x 170 depth	Ø425	-			S1		Brushed	101.0033.751	£234.00
Rotondo RBX 604 Drainer		500	Ø440	Ø395 x 35 depth	Ø425	-			S1		Polished	101.0050.182	£158.50
Sinos SNX 211		400	780 x 510	360 x 390 x 175	767 x 497 cr=64				S1	Hybi	Silk	LHD 127.0275.574 RHD 127.0275.575	£450.00
Sinos SNX 251	00	600	965 x 510	360 x 390 x 175 160 x 390 x 120	952 x 497 cr=64	-			S2		Silk	LHD 127.0275.576 RHD 127.0275.577	£550.00
Sinos SNX 261		600	965 x 510	360 x 390 x 175 160 x 390 x 120	952 x 497 cr=64				S2	Hybi	Silk	LHD 127.0275.578 RHD 127.0275.579	£550.00
Studio STX 621-E		900 x 900 corner	830 x 830	340 x 400 x 200 300 x 340 x 190	Utilise template	-			S2	llylo:	Silk	LHD 101.0001.045 RHD 101.0001.044	£380.00

			Dimensions (mm)		Ins	talla	tion				
	Cabinet Size	Overall Size	Bowl Size(s)	Cut out Size			Belfast	Plumbing Kit	Finish & Colour options	FUN Number	Sink only Price
UK UKX 611	500	1000 x 500	450 x 360 x 180	984 x 484 cr=20	=			S1	Silk	LHD 101.0018.926 RHD 101.0018.878	£405.00
UK UKX 612	500	1500 x 500	450 x 360 x 180	1484 x 484 cr=20	-			S1	Silk	101.0018.930	£494.00
UK UKX 621	1000	1500 x 500	450 x 360 x 180 450 x 360 x 180	1484 x 484 cr=20	-			S2	Silk	LHD 101.0018.929 RHD 101.0018.928	£672.50
Utility 50 UTX 610	600	500 x 450	450 x 400 x 240	460 x 410 cr=50	_			S1	Brushed	113.0159.658	£243.00

### Fragranite Inset Sinks

rragranite ii	ioct onno									
								Polar White	LHD 114.0045.906 RHD 114.0046.305	£426.00
Mythos		600	1000 x 515	500 x 390 x 200	984 x 494 cr=10		S1 <b>=</b>	Coffee	LHD 114.0153.473 RHD 114.0153.475	£426.00
MTG 611		000	1000 x 313	300 X 390 X 200	904 X 494 CI = 10		31	Onyx	LHD 114.0153.448 RHD 114.0153.471	£426.00
								Oyster	LHD 114.0312.699 RHD 114.0312.700	£426.00
								Polar White	LHD 114.0046.313 RHD 114.0046.314	£442.00
Mythos		(00	1000 515	360 x 390 x 200	004 404 40		0.4	Coffee	LHD 114.0153.482 RHD 114.0153.483	£442.00
MTG 651-100		600	1000 x 515	160 x 390 x 140	984 x 494 cr=10		S1	Onyx	LHD 114.0153.479 RHD 114.0153.480	£442.00
								Oyster	LHD 114.0312.701 RHD 114.0312.702	£442.00
								Onyx	LHD 114.0260.696 RHD 114.0260.698	£458.00
Mythos Fusion MTF 611		600	1000 x 515	500 x 390 x 200	984 x 494 cr=10		S1			
								Onyx	LHD 114.0260.722 RHD 114.0260.723	£475.00
Mythos Fusion MTF 651-100	• •	600	1000 x 515	360 x 390 x 200 160 x 390 x 140	984 x 494 cr=10		S2			
								Polar White	REV 114.0251.255	£387.50
Pebel		600	970 x 500	450 x 425 x 200	950 x 480 cr=80		S1 =	Coffee	REV 114.0251.252	£387.50
PBG 611-970		000	970 X 500	430 X 423 X 200	950 X 460 CI -60		31	Onyx	REV 114.0251.254	£387.50
								Oyster	REV 114.0312.751	£387.50
								Polar White	REV 114.0251.262	£401.50
Pebel		400	070 500	340 x 425 x 200	050 400 00		S1 =	Coffee	REV 114.0251.260	£401.50
PBG 651		600	970 x 500	160 x 285 x 130	950 x 480 cr=80		31	Onyx	REV 114.0251.261	£401.50
								Oyster	REV 114.0312.752	£401.50
	(6)							Polar White	114.0067.747	£243.50
Rotondo RBG 610	0	500	Ø444	Ø400 x 185 depth	Ø430		S1			

### **Glass Inset Sinks**

	7						2	Black	LHD 101.0052.390 RHD 101.0052.393	£627.50
Kubus KBV 611	0	500	1000 x 530	450 x 400 x 180	980 x 510 cr=10		S1			
							٤	Black	LHD 101.0052.397 RHD 101.0052.398	£790.50
Kubus KBV 651	0 0	600	1000 x 530	340 x 400 x 175 160 x 400 x 130	980 x 510 cr=10		S2			

				Dimensions (mm)		Ins	talla	tion					
		Cabinet Size	Overall Size	Bowl Size(s)	Cut out Size	Inset	Undermount	Belfast	Plumbing Kit	Finish	& Colour options	FUN Number	Sink only Price
Aspen ANK 611	0	600	1000 x 510	430 x 410 x 182 Ext. bowl depth: 220	N/A	-		=	S1		White	124.0318.857	£449.00
Belfast VBK 710	o	600	600 x 500	565 x 430 x 180 Ext. bowl depth: 200	N/A			=	S1		White	130.0049.875	£397.00
Belfast VBK 720	0 0	800	800 x 500	370 x 465 x 200 370 x 465 x 200 Ext. bowl depth: 220	N/A			-	S2		White	130.0049.876	£555.50
Mythos MTK 611	0	600	1000 x 510	505 x 350 x 200	970 x 480 cr=20				S1		White Black	LHD 124.0050.117 RHD 124.0050.118 LHD 124.0050.119 RHD 124.0050.120	£546.00 £618.00
Mythos MTK 651	0 0	600	1000 x 510	300 x 350 x 200 175 x 350 x 155	970 x 480 cr=20	-			S2		White Black	LHD 124.0050.121 RHD 124.0050.122 LHD 124.0050.123 RHD 124.0050.124	£622.00 £701.00
<b>V&amp;B</b> VBK 651	0	600	1000 x 510	345 x 400 x 170 140 x 250 x 110	970 x 470 cr=20				S2		White	LHD 124.0049.872 RHD 124.0049.873	£600.50

### Stainless Steel Undermount Sinks

Undermount	Sinks									
Hydros HDX 160 34-15	0	600	340 x 435 x 175 155 x 340 x 120	Utilise template	-	S2		Silk	LHSB 122.0319.755 RHSB 122.0319.758	£399.00
Kubus KBX 104 45 Drainer		500	450 x 400 x 25	Utilise template	-	S1	Nyo.	Silk	112.0167.966	£247.50
Kubus KBX 110 16	ō	300	160 x 340 x 130	Utilise template	-	S1	490	Silk	112.0043.864	£247.50
Kubus KBX 110 20	O	300	200 x 400 x 150	Utilise template	-	S1		Silk	112.0043.874	£263.00
Kubus KBX 110 34	0	500	340 x 400 x 175	Utilise template	=	S1	1490	Silk	122.0036.607	£264.00
Kubus KBX 110 45	0	600	450 x 400 x 180	Utilise template	-	S1	lly)	Silk	122.0036.608	£309.50
Kubus KBX 110 55	Ö	600	550 x 400 x 190	Utilise template	-	S1		Silk	122.0036.609	£371.00
Kubus KBX 160 34-16	9	600	340 x 400 x 175 160 x 340 x 130	Utilise template		S2		Silk	LHSB 122.0033.122 RHSB 122.0033.137	£433.00
Kubus KBX 160 45-20	0 0	800	450 x 400 x 180 200 x 400 x 150	Utilise template	-	S2		Silk	LHSB 122.0033.140 RHSB 122.0033.141	£464.00

				Dimensions (mm)		Ins	talla	tion					
		Cabinet Size	Overall Size	Bowl Size(s)	Cut out Size			Belfast	Plumbing Kit	Finish	& Colour options	FUN Number	Sink only Price
Kubus KBX 160 55-20	0 0	900		550 x 400 x 180 200 x 400 x 150	Utilise template				S2		Silk	LHSB 122.0176.486 RHSB 122.0176.488	£492.00
Kubus KBX 120 34-34	0 0	900		340 x 400 x 175 340 x 400 x 175	Utilise template				S2		Silk	122.0061.524	£504.00
Largo LAX 110 45	0	500		445 x 390 x 175	Utilise template		-		S1	ligit.	Silk	122.0066.736	£225.50
Largo LAX 110 50	5	600		500 x 350 x 180	Utilise template				S1	160	Silk	122.0181.453	£287.50
Largo LAX 110 50-41	0	600		500 x 410 x 175	Utilise template		-		S1		Silk	122.0250.208	£299.00
Largo LAX 120 36-36	00	900		360 x 390 x 175 360 x 390 x 175	Utilise template				S2		Silk	122.0156.181	£461.50
Largo LAX 160 36-16	0 0	600		360 x 390 x 175 160 x 390 x 120	Utilise template				S2	ligo.	Silk	LHSB 122.0156.345 RHSB 122.0156.346	£458.50
Largo LAX 120 45-30	00	900		445 x 390 x 175 300 x 340 x 160	Utilise template				S2		Silk	RHSB 122.0156.343	£446.00
Peak PKX 110 18	io.	300		180 x 420 x 180	Utilise template		-		S1	ligi.	Silk	122.0155.580	£335.00
Peak PKX 110 34	163	500		340 x 420 x 180	Utilise template				S1	Na Carlo	Silk	122.0155.596	£365.50
Peak PKX 110 45	[0]	500		450 x 420 x 180	Utilise template				S1		Silk	122.0155.597	£385.50
Peak PKX 110 55	101	600		550 x 420 x 180	Utilise template				S1	Ngo.	Silk	122.0155.599	£414.50
Peak PKX 110 70	101	800		700 x 420 x 180	Utilise template		-		S1	lly)	Silk	122.0155.598	£470.00
Peak PKX 160 34-18		600		340 x 420 x 180 180 x 420 x 180	Utilise template				S2		Silk	LHSB 122.0156.173 RHSB 122.0156.176	£610.00
Rotondo RUX 110	0	500		Ø395 x 170	Utilise template				S1	lly)	Silk	127.0050.183	£237.00
UK UKX 110 45	0	500		450 x 360 x 180	Utilise template				S1		Silk	122.0036.577	£188.00

				Dimensions (mm)		Ins	talla	tion					
Fragranite Undermount	Sinks Cabinet Size	_	)verall iize	Bowl Size(s)	Cut out Size	Inset	Undermount		Plumbing Kit	Finish	& Colour options	FUN Number	Sink only Price
											Polar White	125.0046.869	£196.00
Kubus	0.0	0		1/0 400 100	1102				0.4		Onyx	125.0153.530	£196.00
KBG 110 16	30	0		160 x 400 x 130	Utilise template				S1		Coffee	125.0153.538	£196.00
											Oyster	125.0312.753	£196.00
											Polar White	125.0046.871	£287.50
Kubus	40	0		340 x 400 x 210	I latition and management		_		S1		Onyx	125.0153.567	£287.50
KBG 110 34	40	U		340 X 400 X 210	Utilise template		-		51		Coffee	125.0153.575	£287.50
											Oyster	125.0312.757	£287.50
											Polar White	125.0046.874	£325.00
Kubus	60	0		500 x 400 x 210	Utilise template				S1		Onyx	125.0153.594	£325.00
KBG 110 50	00	U		300 X 400 X 210	Otilise template				31		Coffee	125.0153.599	£325.00
											Oyster	125.0312.758	£325.00
											Polar White	RHSB 125.0046.877	£378.50
Kubus	60	0		340 x 400 x 210	Litiliaa tampiata				S2		Onyx	RHSB 125.0153.622	£378.50
KBG 160	00	U		160 x 400 x 130	Utilise template				32		Coffee	RHSB 125.0153.630	£378.50
											Oyster	RHSB 125.0312.759	£378.50
											Polar White	125.0046.890	£262.50
RUG 110	50	0		Ø400 x 185	Utilise template				S1		Graphite	125.0046.888	£262.50

### **Ceramic Undermount Sinks**

Rotondo	ō						White	126.0050.125	£426.50
RUK 110		500	Ø390 x 180	Utilise template		S1	Black	126.0066.527	£506.50
	40000						White	LHSB 126.0050.115	£488.00
V&B VBK 160	• •	600	343 x 390 x 173 136 x 272 x 103	Utilise template		S2	Black	LHSB 126.0066.532	£578.00
							White	126.0066.541	£282.50
V&B VBK 110 21	<b>®</b>	400	210 x 390 x 180	Utilise template		S1	Black	126.0066.542	£365.00
\ (0.D							White	126.0066.547	£365.00
V&B VBK 110 33	•	500	325 x 390 x 175	Utilise template		S1	Black	126.0066.550	£453.50
	• .						White	126.0184.378	£411.50
V&B VBK 110 50	0	600	500 x 390 x 200	Utilise template		S1	Black	126.0184.379	£489.00

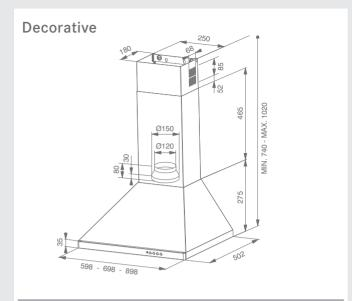
Area Pull-Out Spray  443 196 50 35  Aria Pull-Out Nozzle  326.5 173.5 50 35  Aria Pull-Out Nozzle  326.5 173.5 50 35  Aria Pull-Out Nozzle  326.5 173.5 50 35  Aria Pull-Out Nozzle  327 198 18 3x32 22x45 (max)  Belfast Pull-Out Nozzle  463 250 50 35  Aria Pull-Out Nozzle  464 30 35 35  Aria Pull-Out Nozzle  465 200 60 35  Aria Pull-Out Nozzle  465 200 60 35  Aria Pull-Out Nozzle  465 30 35  Aria Pull-Out Nozzle  466 150 00 35  Aria Pull-Out Nozzle  467 200 115.018,976  Aria Pull-Out Nozzle  518.00 115.018,976  Aria Pull-Out Nozzle  518.00 115.018,975  Aria Pull-Out Nozzle  518.00 115.018,976  Aria Pull-Out Nozzle  518.00 115.018,976  Aria Pull-Out Nozzle  518.00 115.018,977  A			Dir	nensi	ons (m	ım)						Feat	ures					Val	ve(s)	Pres	sure			
Aria Pull-Out Nozzle  Aria Bull-Out Nozzle	Tap Model	Tap Height	Spout Reach	Base Diameter	Tap Cut-out Diameter	Handspray Base Diameter	Spray Cut-out Diameter	Perlator	Filtered Water	Instant Boiling Water	Pull-Out Spray	Pull-Out Nozzle	Directional Nozzle	LED Lighting	Hand-Spray	Side-Spray (cold water only)	Colour Levers avaliable	Ceramic Disc Valve(s)	Compression Valve(s)	Hot Flow Rate at 0.3 bar (litres/min)	Suitable for low pressure	Finish		Price
Aria Pull-Out Nozzle	Arena Pull-Out Spray	443	196	50	35															2.1		Chrome	115.0158.969	£434.00
Aria Pull-Out Nozzle  Augusta  32 193 48 3x32 2x45 (max)  Belfast Pull-Out Nozzle  463 250 50 35  Bridge  35 192 50 25 22 22 55 35  Davos 'J'  398 216 55 35  Bridge  48 38 3x32 2x35 (max)  2.30  Chrome 115.011.209 £299.00  Silk Steel 115.0311.210 £329.00  Chrome 115.0049.997 £273.50  Silk Steel 115.0049.998 £291.50  Chrome 115.0049.997 £273.50  Silk Steel 115.0049.998 £291.50  Chrome 115.0049.996 £281.50  Chrome 115.0049.996 £188.00  Chrome 115.0049.996 £195.50  Chrome 115.0049.996 £195.50  Silk Steel 115.0049.996 £195.50  Chrome 115.0049.84.665 £611.50  Silk Steel 115.0049.84.665 £611.50  Silk Steel 115.0049.84.665 £611.50  Chrome 110.0180.356 £631.50																								£470.50
Augusta 322 193 48 3x32 (2x45) (max) 2x45 (max) 2x30 Chrome 115,0311,210 £239,000 SilkSteel 115,0311,210 £329,000 SilkSteel 115,0311,210 £329,000 SilkSteel 115,0049,997 £273,500 SilkSteel 115,0049,998 £291,500 Chrome 115,0049,990 £291,500 SilkSteel 115,0049,990 £281,500 SilkSteel 115,0049,990 £281,500 SilkSteel 115,0049,990 £188,000 SilkSteel 115,0049,960 £185,000 SilkSteel 115,0049,960 £145,500 SilkSteel 115,0	Aria Pull-Out Nozzle	326.5	173.5	50	35															2.45				
Belfast Pull-Out Nozzle	Augusts	200	102	48	3x32															2.2		Chrome	115.0311.209	£299.00
Belfast Pull-Out Nozzle	Augusta	322	193	(2x45)	(max)															2.3		SilkSteel	115.0311.210	£329.00
Bern       268       202       48       35       ■       3.60       Chrome       115.0153.231       £248.00         Bridge       355       192       50 x2 x2       25 x2       22       25 x2       213.50       Chrome       115.0049.960       £188.00         Bridge Lever       355       192       50 x2 x2       25 x2       22       50 x2 x2       25 x2       22       50 x2 x2       22 x2       50 x2 x2 <td>Belfast Pull-Out Nozzle</td> <td>463</td> <td>250</td> <td>50</td> <td>35</td> <td></td> <td>2.30</td> <td></td> <td>Chrome</td> <td>115.0049.997</td> <td>£273.50</td>	Belfast Pull-Out Nozzle	463	250	50	35															2.30		Chrome	115.0049.997	£273.50
Bern       268       202       48       35       ■       3.60       SilkSteel       115.0183.882       £281.50         Bridge       355       192       50 25 x2       ×2       192       6.15       Chrome       115.0049.960       £188.00         Bridge Lever       355       192       50 25 x2       ×2       192       50 25 x2       ×2       192       6.15       Chrome       115.0049.962       £213.50       £229.50       £145.50       5ilkSteel       115.0049.962       £229.50       £229.50       £145.50       5ilkSteel       115.0049.962       £229.50       £229.50       £145.50       5ilkSteel       115.0049.962       £213.50       £229.50       £175.50       5ilkSteel       115.0049.962       £213.50       £145.50       5ilkSteel       115.0040.963       £175.50       £175.50       5ilkSteel       115.0049.962       £175.50       £175.50       5ilkSteel       115.0049.940       £175.50       £175.50       £175.50       £175.50       5ilkSteel       115.0049.940       £175.50       £175.50       £175.50       £175.50       £175.50       £175.50       £175.50       £175.50       £175.50       £175.50       £175.50       £175.50       £175.50       £175.50       £175.50       £175.50 <td< td=""><td></td><td></td><td></td><td></td><td></td><td></td><td></td><td></td><td></td><td></td><td></td><td></td><td></td><td></td><td></td><td></td><td></td><td></td><td></td><td></td><td></td><td></td><td></td><td>£291.50</td></td<>																								£291.50
Bridge       355       192       50 x2 x2 x2       25 x2 x2       Chrome       115.0049,960       £188.00         Bridge Lever       355       192 50 x2 x2 x2       25 x2 x2       1 6.15       Chrome       115.0049,962       £213.50         Davos       257 224       55 35       35       1 5.0049,963       £229.50         Davos 'J'       398 216 55 35       35       1 5.0049,963       £229.50         Eiger       380 230 55 35       35       1 5.0049,963       £229.50         Eiger       380 230 55 35       1 5.0049,963       £175.50         Eos       4.50       Chrome       115.0049,963       £215.50         Franke FilterFlow Corinthian       413 216 60 35       35       1 5.0049,963       £229.50         Franke FilterFlow Doric       404 216 56 35       35       1 5.0049,963       £215.50	Bern	268	202	48	35															3.60				
Bridge																								
Bridge Lever 355 192 x2 x2	Bridge	355	192	50 x2	25 x2															6.15		Cilionie	113.0049.900	£166.00
Davos 'J'  398 216 55 35  Davos 'J'  4.50  Chrome 115.0040.9940 £145.50  SilkSteel 115.0049.989 £191.50  SilkSteel 115.0049.989 £191.50  SilkSteel 115.0049.990 £209.00  SilkSteel 115.0049.990 £209.00  SilkSteel 115.0063.568 £255.50  Chrome 120.0184.665 £611.50  SilkSteel 120.0184.666 £661.00  SilkSteel 120.0184.666 £661.00  Chrome 120.0184.666 £661.50				50	0.5																	Chrome	115.0049.962	£213.50
Davos 'J'  257 224 55 35  Davos 'J'  398 216 55 35  Eiger  380 230 55 35  Eiger  4.50  A.50  A.50  Chrome  115.0046.695  £175.50  Chrome  115.0049.940  £175.50  Chrome  115.0049.940  £175.50  Chrome  115.0049.940  £191.50  SilkSteel  115.0049.989  £191.50  SilkSteel  115.0049.990  £209.00  Eos  A.50  Chrome  115.0049.989  £191.50  SilkSteel  115.0049.990  £209.00  Chrome  120.0184.665  £611.50  Franke FilterFlow Corinthian  413 216 60 35  Chrome  120.0184.666  £661.00  Franke FilterFlow Doric  404 216 56 35	Bridge Lever	355	192	x2	x2															6.15	н	SilkSteel	115.0049.963	£229.50
Davos 'J'   398   216   55   35	Davos	057	204	E E	25															1 50		Chrome	115.0046.694	£145.50
Davos 'J'  398 216 55 35  Eiger  380 230 55 35  Eiger  4.50  Chrome 115.0049.940 £175.50  SilkSteel 115.0049.990 £209.00  SilkSteel 115.0063.568 £255.50  Franke FilterFlow Corinthian  413 216 60 35  Chrome 120.0184.665 £611.50  SilkSteel 120.0184.665 £661.00  Chrome 120.0184.665 £661.50  SilkSteel 120.0184.665 £661.50  SilkSteel 120.0184.665 £661.50	Davos	237	224	55	33															4.50		SilkSteel	115.0046.695	£175.50
Eiger 380 230 55 35	Davos 'J'	398	216	55	35															4.50		Chrome	115.0050.044	£145.50
Eiger 380 230 55 35																						SilkSteel	115.0049.940	£175.50
Eos 418 183 54 35 2.80 Stainless Steel 115.0063.568 £255.50  Franke FilterFlow Corinthian 413 216 60 35 3.90 Chrome 120.0184.665 £611.50  Franke FilterFlow Doric 404 216 56 35 3.90 Chrome 120.0180.356 £631.50	Eiger	380	230	55	35															4.50				
Eos 418 183 54 35 2.80  Franke FilterFlow Corinthian 413 216 60 35 3.90  Chrome 120.0184.665 £611.50 3.90  SilkSteel 120.0184.666 £661.00  Franke FilterFlow Doric 404 216 56 35																								
Franke FilterFlow Corinthian 413 216 60 35 3.90 SilkSteel 120.0184.666 £661.00  Franke FilterFlow Doric 404 216 56 35 5 5 3.90 Chrome 120.0180.356 £631.50	Eos	418	183	54	35															2.80		Stalliess Steel	115.0005.506	£255.50
Franke FilterFlow Doric 404 216 56 35 SilkSteel 120.0184.666 £661.00																						Chrome	120.0184.665	£611.50
Franke FilterFlow Doric 404 216 56 35 3.90 3.90	Franke FilterFlow Corinthian	413	216	60	35				-											3.90		SilkSteel	120.0184.666	£661.00
Franke FilterFlow Doric 404 216 56 35 SilkSteel 120.0180.357 £688.50	E I . E'll . El D		01/	F /	0.5															0.00		Chrome	120.0180.356	£631.50
	Franke FilterFlow Doric	404	216	56	35															3.90		SilkSteel	120.0180.357	£688.50
Franke FilterFlow Kubus 374 240 50 35	Franke FilterFlow Kubus	374	240	50	35															2 90		Chrome	120.0180.354	£631.50
			210																	2.70		SilkSteel	120.0180.355	£688.50
Franke FilterFlow Olympus 383 216 54 35 3.90 3.90	Franke FilterFlow Olympus	383	216	54	35															3.90				£631.50
																								£688.50
Hand Carry 413 216 60 35 50 30		413	216	60	35	50	30													2.10				£826.00 £918.00
Chromo 120.0107.707 E710.00																								£826.00
404 216 56 35 50 30 <b>2</b> .10		404	216	56	35	50	30													2.10				£918.00
Chrome 120.0187.982 £869.50	Franke FilterFlow Kuhus																						120.0187.982	£869.50
Hand Carettee 3/4 240 50 35 50 30 E		374	240	50	35	50	30													2.30		SilkSteel	120.0187.983	£949.00
Franke FilterFlow Olympus 383 216 54 35 50 30 Chrome 120.0184.896 £869.50	Franke FilterFlow Olympus	202	214	5.4	2.5	50	20											_		2.20		Chrome	120.0184.896	£869.50
Mand Carry 383   210   34   35   30   30     2.30		303	210	54	33	30	30													2.30		SilkSteel	120.0185.410	£949.00
Franke FilterFlow Mini 235 122 32 20	Franke FilterFlow Mini	235	122	32	20															N/A		Chrome	120.0187.409	£232.50
																				.,,,,		SilkSteel	120.0187.422	£251.00

 $<sup>^{\</sup>star} \ \mathsf{Information} \ \mathsf{unavailable} \ \mathsf{at} \ \mathsf{time} \ \mathsf{of} \ \mathsf{going} \ \mathsf{to} \ \mathsf{print}. \ \mathsf{See} \ \underline{\mathsf{www.franke.co.uk/flowrates}}$ 

		Dir	nensi	ons (m	ım)						Feat	ures	:				Valv	/e(s)	Pres	sure			
		Dil	ПСПЗГ	0113 (11	,						r cat	uics					vare	/C(3)		Suic			
					ter	_													Hot Flow Rate at 0.3 bar (litres/min)	<u>r</u> e			
				ter	Handspray Base Diameter	Spray Cut-out Diameter									Side-Spray (cold water only)	liable	e(s)	e(s)	oar (lit	Suitable for low pressure			
			_	Tap Cut-out Diameter	ase D	t Diar			nstant Boiling Water			Directional Nozzle			w plo	Colour Levers avaliable	Ceramic Disc Valve(s)	Compression Valve(s)	t 0.3 l	nd wc			
	ht	each	Base Diameter	out D	ay Ba	ıt-oui		Filtered Water	Soilin	Pull-Out Spray	Pull-Out Nozz	nal N			ay (c		Disc	ssion	Rate a				
	Tap Height	Spout Reach	e Dia	Cut-	ıdsbr	ay Cu	Perlator		ant E	-Out	-Out		ED Lighting	Hand-Spray			amic	npre	Flow			FUN	
Tap Model	Тар	Spo	Bas	Тар	Нап	Spr	Per	iii	Inst	Pull	Pull	Dire		Han	Side	Col	Cer	Con	Hot	Suii	Finish	Number	Price
Fuji	390	220	60	35															2.80		Chrome	115.0250.326	£235.00
	-																		2.00		SilkSteel	115.0250.327	£251.00
Fuji Pull-Out Nozzle	390	230	60	35							П								3.20		Chrome	115.0280.225	£250.50
																					SilkSteel	115.0280.227	£268.00
Maris	319	197	48	35															2.7		Chrome	115.0311.218	£249.00
																					SilkSteel	115.0311.219	£275.00
Maris Pull-Out Nozzle	276	190	48	35															1.9		Chrome SilkSteel	115.0311.220 115.0311.221	£275.00 £295.00
																					Chrome	119.0281.578	£1070.00
Minerva	362.5	189	50	35															*	*	Ollionie	117.0201.370	£1070.00
																					Chrome	119.0281.579	£1070.00
Minerva Irena	334.5	190	50	35															1.9				
																					Stainless Steel	119.0273.069	£1195.00
Minerva Helix	407	191	54	35															1.9				
Minama Mandial	220	200	E A	25															1.0		Stainless Steel	119.0273.102	£1195.00
Minerva Mondial	330	200	54	35															1.9				
Moritz	322	103		3x32															2.3		Chrome	115.0311.292	£299.00
WOTIEZ		170	(2x45)	(max)															2.0		SilkSteel	115.0311.293	£329.00
Muri	384	216	55	35															3.50		Chrome	115.0277.016	£240.00
																					SilkSteel	115.0277.019	£265.00
Mythos MTG (Onyx Shoulders)	365	185	46	35															4.38		Chrome	115.0049.967	£328.50
(Only A Shoulders)																					01	445.0040.075	2000.00
Mythos MTX	365	185	46	35															4.38		Chrome SilkSteel	115.0049.965	£322.00 £334.50
																					Chrome	115.0049.980	£223.50
Olympus	390	220	60	35															4.60		SilkSteel	115.0049.979	£238.50
																					Chrome	115.0051.538	£348.50
Olympus Side-Spray	390	220	60	35	50	30													2.10				
																					Chrome	115.0184.404	£307.50
Olympus Spring	540	189	60	35															3.30		SilkSteel	115.0311.190	£329.00
Panto	403	180	5.1	35															2.6		Stainless Steel	115.0063.559	£241.00
ranto	403	100	54	33															2.0				
Planar	358	191	44	35															4.83		Chrome	115.0049.999	£323.50
																					SilkSteel	115.0050.000	£341.00
Rolux Pull-Out Nozzle	404	225	52	35															2.0		Chrome	115.0068.025	£680.50
Rotaflow	320	190	45	35															4.70		Chrome	115.0251.257	£116.50
																					SilkSteel	115.0251.258	£132.50
Sinos	275	218	48	35															2.90		Chrome SilkSteel	115.0277.025 115.0277.028	£275.00 £305.00
																					Chrome	115.0263.762	£275.00
Star	177.5	200	50	35															3.15		SilkSteel PVD	115.0263.763	£305.50
																					Stainless Steel		£522.00
Swiss Pro Pull-Out Spray	698	267	54	35															2.1				
Vanisian	244	100	10	2.5															1.20		Chrome	115.0184.669	£280.50
Venician	344	193	60	35															4.30	-	SilkSteel	115.0184.670	£334.50

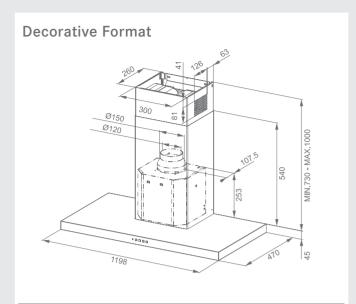
 $<sup>{}^{\</sup>star} \text{ Information unavailable at time of going to print. See } \underline{\text{www.franke.co.uk/flowrates}}$ 

Hood Model	Hood type	Width (cm)	Finish	Control	Motor	Power consumption motor (W)	Extraction speed setting	Automatic cut-off timer	Continuous 24 hr ventilation	Digital display	Filtering function	Perimetric extraction	Easy fit installation	Filter saturation indicator	Comfort light	Remote control	Decibel rating at 400m³/h	Outlet tube diameter (mm)	Recommended positioning height above electric hob (mm)	Recommended positioning height above gas hob (mm)	FUN number	Price
Decorative																						
FDL 664 XS	Wall	60	Stainless Steel	Push button	Energy 400	125	3										С	150	650	750	110.0017.937	£199.00
FDL 764 XS	Wall	70	Stainless Steel	Push button	Energy 400	125	3										С	150	650	750	110.0015.212	£229.00
FDL 964 XS	Wall	90	Stainless Steel	Push button	Energy 400	125	3										С	150	650	750	110.0015.213	£259.00
Decorative Format																						
FDF 12274 XS-CH	Wall	120	Stainless Steel	Electronic	Brushless	330	4+									Opt.	В	150	650	750	110.0277.726	£869.00
Decorative Soft																						
FDS 654 XS	Wall	60	Stainless Steel	Push button	Energy 500	125	3										С	150	650	750	110.0017.942	£329.00
FDS 954 XS	Wall	90	Stainless Steel	Push button	Energy 500	125	3										С	150	650	750	110.0017.946	£375.00
Downdraft																						
FDW 908 IB XS	Hidden	88	Black Glass	Touch control	Energy 1000	275	4+									Opt.	С	150	N/A	N/A	110.0260.620	£2095.00
Galaxy																						
FGA/3 E FX 1000 CE XS WM	Ceiling	100	Stainless Steel	Remote	Energy 1000 (Separate motor)	275	4+										Α	150	Min 650 Max 1500	Min 750 Max 1500	110.0263.116	£1419.00
Galaxy Slim																						
FGAS/3 E FX 1000 CE XS	Ceiling	100	Stainless Steel	Remote	Energy 1000	275	4+										Α	150	Min 650 Max 1500	Min 750 Max 1500	110.0263.119	£1579.00
Glass Curved			0.11.0.11																			
FGC 615 XS	Wall	60	Stainless Steel/ Glass	Electronic	Energy 500	145	3										С	150	650	750	110.0152.529	£399.00
FGC 906 XS-CH	Wall	90	Stainless Steel/ Glass	Electronic	Energy 800	250	3+										С	150	650	750	110.0029.822	£499.00
Glass Linear																						
FGL 7015 XS	Wall	70	Stainless Steel/ Glass	Electronic	Energy 500	145	3										D	150	650	750	110.0152.537	£349.00
FGL 9015 XS	Wall	90	Stainless Steel/ Glass	Electronic	Energy 500	145	3										D	150	650	750	110.0152.538	£399.00
Glass Linear Island																						
FGL 915 I XS	Island	90	Stainless Steel/ Glass	Electronic	Energy 800	250	3+										Α	150	650	750	110.0152.543	£799.00
Maris																						
FMA 905 BK	Wall	90	Black Glass	Touch control	Energy 800	250	3+										В	150	450	500	110.0277.793	£945.00
Roller			Ctainless Ct. It																			
FRO 918 BK-CH	Wall	90	Stainless Steel/ Black Glass	Touch control	Energy 1000	275	3+									Opt.	Α	150	450	450	110.0310.271	£1389.00
Sinos			Stainless Steel/																			
FSN 908 BK A-CH	Wall	90	Black Glass	Touch control	Brushless	270	8+									Opt.	Α	150			110.0310.268	£1549.00
FSN 908 WH A-CH	Wall	90	Stainless Steel/ White Glass	Touch control	Brushless	270	8+									Opt.	Α	150			110.0310.270	£1549.00
Swing			01.1																			
FSW 918 TC W BK XS-CH V2	Wall	90	Stainless Steel/ Black Glass	Ghost control	Brushless	330	8+									Opt.	Α	150	250	350	110.0277.553	£2089.00
FSW 918 TC W WH XS-CH V2	Wall	90	Stainless Steel/ White Glass	Ghost control	Brushless	330	8+									Opt.	Α	150	250	350	110.0277.573	£2019.00
Tube Island																						
FTU 3807 I XS 77H V2	Island	Ø37	Stainless Steel	Electronic	Energy 1000	275	3+									Opt.	В	150	650	750	110.0275.401	£1119.00
Tube Wall																						
FTU 3807-P XS 70H	Wall	Ø37	Stainless Steel	Electronic	Energy 800	250	3+									Opt.	В	150	650	750	110.0044.054	£915.00



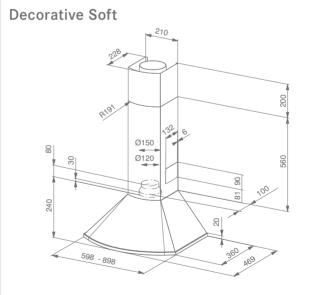
	NOISE LEVEL	CAPACITY
	DIN EN 60704-3 DB(A)	DIN IEC 61591 M3/H
Min:	49	240
Max:	61	420
Intensive:	N/A	N/A

MODEL:	FDL 664 XS	FDL 764 XS	FDL 964 XS
Illumination:	Halogen 2 x 28W	Halogen 2 x 28W	Halogen 2 x 28W
Filter type:	A	A	A
Grease filter:	Aluminium Cassette	Aluminium Cassette	Aluminium Cassette



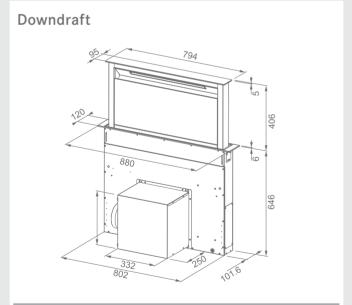
	NOISE LEVEL	CAPACITY
	DIN EN 60704-3 DB(A)	DIN IEC 61591 M3/H
Min:	42	200
Max:	65	620
Intensive:	71	840

MODEL:	FDF 12274 XS-CH
Illumination:	Halogen 3 x 28W
Filter type:	В
Grease filter:	Stainless Steel



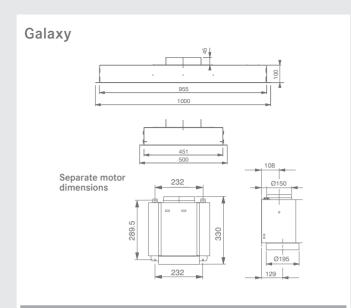
	NOISE LEVEL	CAPACITY
	DIN EN 60704-3 DB(A)	DIN IEC 61591 M3/H
Min:	54	280
Max:	69	520
Intensive:	N/A	N/A

MODEL:	FDS 654 XS	FDS 954 XS
Illumination:	Halogen 2 x 28W	Halogen 2 x 28W
Filter type:	A	A
Grease filter:	Aluminium Cassette	Aluminium Cassette
***************************************		



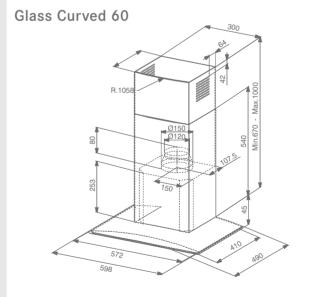
	NOISE LEVEL	CAPACITY
	DIN EN 60704-3 DB(A)	DIN IEC 61591 M3/H
Min:	49	2265
Max:	66	565
Intensive:	71	725

MODEL:	FDW 908 IB XS
Illumination:	LED bar 1 x 10W
Filter type:	E
Grease filter:	Aluminium Cassette



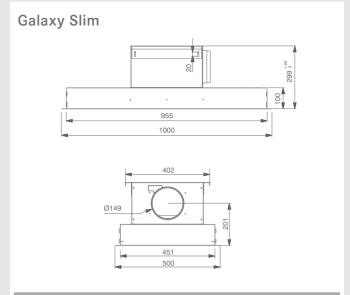
	NOISE LEVEL	CAPACITY
	DIN EN 60704-3 DB(A)	DIN IEC 61591 M <sup>3</sup> /H
Min:	N/A	N/A
Max:	N/A	N/A
Intensive:	N/A	N/A

MODEL:	FGA/3 E FX 1000 CE XS WM
Illumination:	Halogen 4 x 30W
Filter type:	A
Grease filter	Stainless Steel



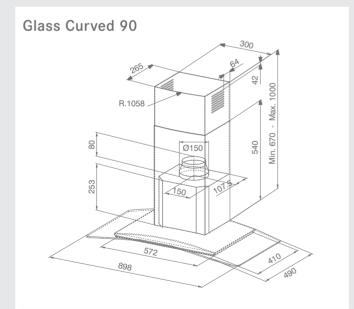
	NOISE LEVEL	CAPACITY
	DIN EN 60704-3 DB(A)	DIN IEC 61591 M3/H
Min:	54	220
Max:	69	400
Intensive:	N/A	N/A
MODEL:	FGC 615 XS	

MODEL:	FGC 615 XS
Illumination:	Halogen 2 x 20W
Filter type:	В
Grease filter:	Stainless Steel



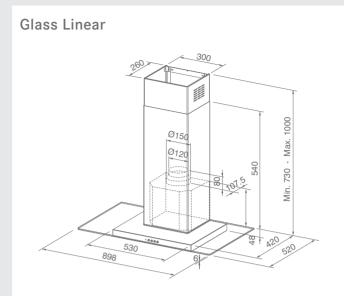
	NOISE LEVEL	CAPACITY
	DIN EN 60704-3 DB(A)	DIN IEC 61591 M3/H
Min:	50	310
Max:	65	720
Intensive:	67	820

MODEL:	FGAS/3 E FX 1000 CE XS
Illumination:	Halogen 4 x 30W
Filter type:	A
Grease filter:	Stainless Steel



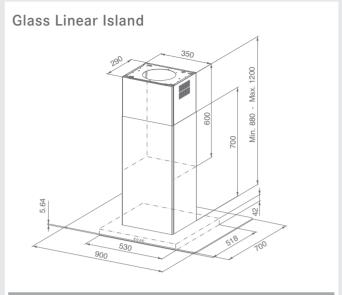
	NOISE LEVEL	CAPACITY
	DIN EN 60704-3 DB(A)	DIN IEC 61591 M3/H
Min:	45	260
Max:	63	545
Intensive:	68	660

MODEL:	FGC 906 XS-CH
Illumination:	Halogen 2 x 20W
Filter type:	В
Grease filter:	Stainless Steel



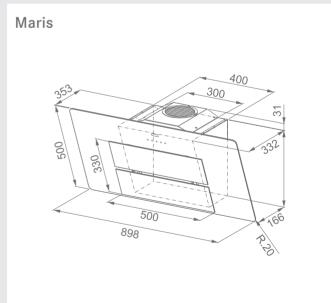
	NOISE LEVEL	CAPACITY
	DIN EN 60704-3 DB(A)	DIN IEC 61591 M <sup>3</sup> /H
Min:	54	220
Max:	69	400
Intensive:	N/A	N/A

MODEL:	FGL 7015 XS	FGL 9015 XS
Illumination:	Halogen 2 x 28W	Halogen 2 x 28W
Filter type:	В	В
Grease filter:	Aluminium Cassette	Aluminium Cassette



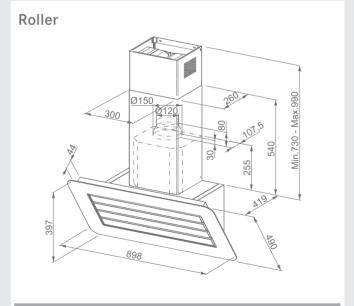
	NOISE LEVEL	CAPACITY
	DIN EN 60704-3 DB(A)	DIN IEC 61591 M3/H
Min:	52	275
Max:	69	585
Intensive:	N/A	N/A

MODEL:	FGL 915 I XS
Illumination:	Halogen 4 x 20W
Filter type:	В
Grease filter:	Stainless Steel



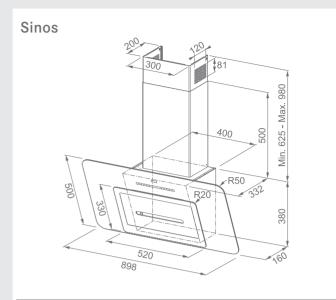
	NOISE LEVEL	CAPACITY
	DIN EN 60704-3 DB(A)	DIN IEC 61591 M3/H
Min:	47	260
Max:	63	540
Intensive:	66	660
MODEL:	FMA 905 BK	

MODEL:	FMA 905 BK
Illumination:	Halogen Lamps 2 x 20W
Filter type:	A
Grease filter:	Aluminium Cassette



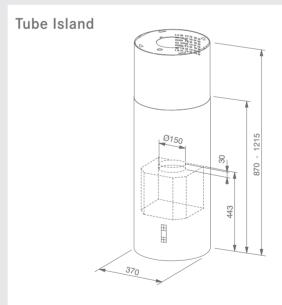
	NOISE LEVEL	CAPACITY
	DIN EN 60704-3 DB(A)	DIN IEC 61591 M3/H
Min:	55	345
Max:	65	650
Intensive:	66	730

MODEL:	FRO 918 BK-CH
Illumination:	LED 2 x 5W
Filter type:	В
Grease filter:	Aluminium Cassette



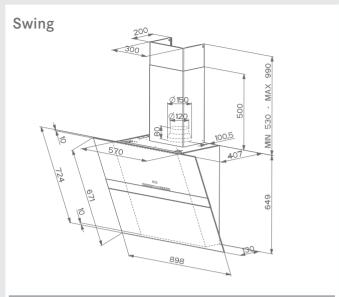
	NOISE LEVEL	CAPACITY	
	DIN EN 60704-3 DB(A)	DIN IEC 61591 M3/H	
Min:	42	200	
Max:	64	610	
Intensive:	70	850	

MODEL:	FSN 908 BK A-CH	FSN 908 WH A-CH
Illumination:	LED 2 x 5W	LED 2 x 5W
Filter type:	A	A
Grease filter:	Aluminium Cassette	Aluminium Cassette



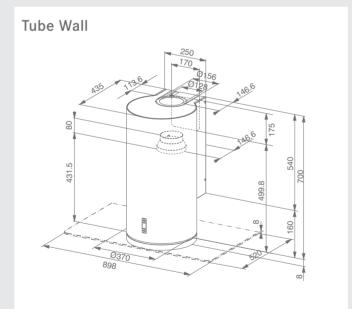
	NOISE LEVEL	CAPACITY	
	DIN EN 60704-3 DB(A)	DIN IEC 61591 M3/H	
Min:	52	330	
Max:	66	670	
Intensive:	69	750	

MODEL:	FTU 3807 I XS 77H V2
Illumination:	Halogen 2 x 20W
Filter type:	В
Grease filter:	Aluminium Cassette



	NOISE LEVEL	CAPACITY
	DIN EN 60704-3 DB(A)	DIN IEC 61591 M3/H
Min:	39	220
Max:	68	730
Intensive:	72	860

MODEL:	FSW 918 TC W BK XS-CH V2	FSW 918 TC W WH XS-CH V2
Illumination:	Low LED Bar + Halogen 2 x 20W	Low LED Bar + Halogen 2 x 20W
Filter type:	A	A
Grease filter:	Aluminium Cassette	Aluminium Cassette

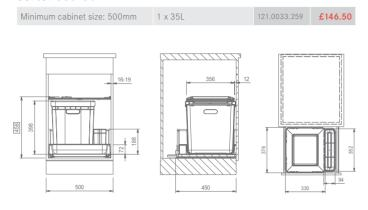


	NOISE LEVEL	CAPACITY	
	DIN EN 60704-3 DB(A)	DIN IEC 61591 M3/H	
Min:	47	250	
Max:	63	500	
Intensive:	67	590	

MODEL:	FTU 3807-P XS 70H
Illumination:	Halogen 2 x 20W
Filter type:	В
Grease filter:	Aluminium Cassette

### WASTE SORTER DIMENSIONS

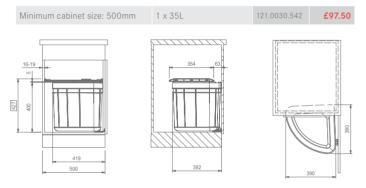
### Sorter 350-50



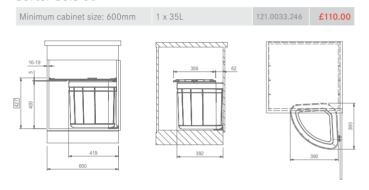
### Sorter 350-60



### Sorter Solo 50

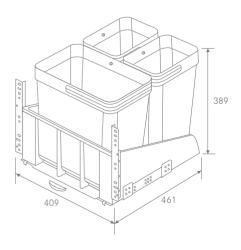


### Sorter Solo 60



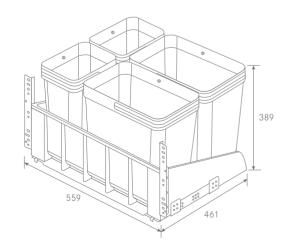
### Sorter 700 45

Sorter 700 M45 Motion	1 x 18L and 2 x 8L	121.0173.361	£239.00
Sorter 700 K45 KickMatic	1 x 18L and 2 x 8L	121.0173.359	£249.00



### Sorter 700 60

Sorter 700 M60 Motion	2 x 18L and 2 x 8L	121.0173.363	£239.00
Sorter 700 K60 KickMatic	2 x 18L and 2 x 8L	121.0173.362	£249.00



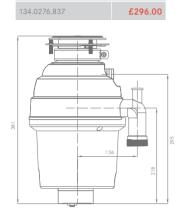
### WASTE DISPOSAL UNIT DIMENSIONS

### Waste Disposal Unit Turbo Plus TP-50



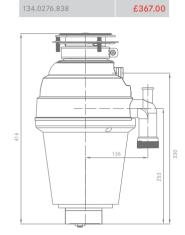
### Waste Disposal Unit Turbo Plus TP-75

Continuous Feed

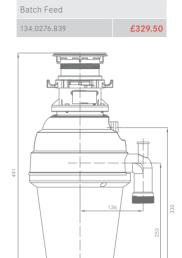


Waste Disposal Unit Turbo Plus TP-125

Continuous Feed



### Waste Disposal Unit Turbo Plus TP-125B



Soap Dispenser




### Inset Waste Bin



# **Experience the full range of Franke products**

To understand the full range of products from Franke you may also want to be inspired by the Franke Pro-Value range brochure. All Franke brochures are downloadable from www.franke.co.uk, or alternatively call the consumer brochure line on 0161 436 0209 to get your copy through the post now.



### **Pro-Value Range Brochure**

994.0134.285

Providing classic Franke quality in Propacks
– complementary sink and tap styles in affordable packages. No corners cut, just fantastic Franke products at value for money prices.

994.0314.287 SP 055/06/14 Printed in the UK

Franke UK Limited West Park, MIOC Styal Road Manchester M22 5WB

Phone +44 (0)161 436 6280 Fax +44 (0)161 436 2180 Email info.uk@franke.com

www.franke.co.uk



KITCHEN SYSTEMS

Colours shown are for reference only. All sinks available with left or right hand drainer. The description 'reversible' means that the design enables the same sink to be turned to drainer on the left or drainer on the right. In the case of a 'handed' sink it is necessary to specify which side the drainer is required e.g. MMX 251 left hand drainer or MMX 251 right hand drainer. All bowls sizes and dimensions are described in mm. Franke sinks are guaranteed against manufacturing defect for 50 years. Franke taps are guaranteed against defective materials and workmanship for 1 year in relation to coatings and finishes (5 years for Portfolio 55 Collection), and 5 years in relation to moving parts. Franke will replace (and where appropriate repair) defective sinks. In relation to taps, Franke will, where appropriate, provide replacement parts for your taps or replace your taps at their discretion. Any associated or ancillary costs to be incurred by you as a result of replacement of Franke sinks and taps under this guarantee shall in all cases be previously approved by Franke UK Limited. This guarantee is in addition to and does not affect your statutory rights. Franke hoods carry a 2 year warranty against material and manufacturing defects. The warranty will be valid from the date of purchase as shown on the sales invoice. Please keep the invoice for your records. This is a domestic appliance only. The warranty will only be validated when it is used in a domestic environment. Prices shown are UK mainland prices effective from 1st March 2014 and include VAT at the current rate of 20%. This literature has been produced on chlorine free materials harvested from sustainable forests. The Franke policy is one of continual improvement and Franke reserves the right to alter models and specifications without notice. E & OE.

Member of REPIC for WEEE Regulations. EEE Producer Registration Number - WEE/DG0059TT.

Front cover shows Hydros HDX 654 and Bern Chrome tap.